

# **ANNUAL REPORT**

30 JUNE 2022

**ASX:RBX** 

## CORPORATE INFORMATION



## **DIRECTORS**

Mr James Myers Non-Executive Chairman
Mr Paul Hissey Non-Executive Director

Ms Ailsa Osborne Executive Director, CFO and Company Secretary

## **COMPANY SECRETARY**

Ms Ailsa Osborne

## REGISTERED AND PRINCIPAL OFFICE

Suite 4.01, Level 4 105 St Georges Terrace Perth WA 6000 Telephone (08) 6102 8072 Website www.resourcebase.com.au

## **POSTAL ADDRESS**

Suite 4.01, Level 4 105 St Georges Terrace Perth WA 6000

## **AUDITORS**

BDO Audit (WA) Pty Ltd Level 9, Mia Yellagonga Tower 2 5 Spring Street Perth, WA 6000

## SHARE REGISTER

Computershare Investor Services Pty Limited Level 11, 172 St Georges Terrace Perth WA 6000

Resource Base Limited shares are listed on the Australian Securities Exchange (ASX code: RBX)

ACN 113 385 425 ABN 57 113 385 425

ASX Code RBX

In this report, the following definitions apply:

"Board" means the Board of Directors of Resource Base Limited

"Resource Base" or the "Company" means Resource Base Limited ABN 57 113 385 425





Directors' Report	4
Remuneration Report	12
Auditor's Independence Declaration	20
Consolidated Statement of Profit or Loss and Other Comprehensive Income	21
Consolidated Statement of Financial Position	22
Consolidated Statement of Cashflows	23
Consolidated Statement of Changes in Equity	24
Consolidated Notes to the Financial Statements	25
Directors' Declaration	53
ndependent Auditor's Report	54
Additional ASX Information	58



The directors present their report, together with the financial statements, on the consolidated entity (referred to hereafter as the 'consolidated entity') consisting of Resource Base Limited (referred to hereafter as the 'company' or 'parent entity') and the entities it controlled at the end of, or during, the year ended 30 June 2022.

#### DIRECTORS

The following persons were directors of Resource Base Limited during the whole of the financial year and up to the date of this report, unless otherwise stated:

Director	Position	Appointed	Resigned
James Myers	Non-Executive Chairman	13 September 2022	
	Non-Executive Director	1 June 2020	13 September 2022
Paul Hissey	Non-Executive Director	12 July 2021	
Ailsa Osborne	Executive Director, CFO and	13 September 2022	
	Company Secretary		
Shannon Green	Executive Chairman and CEO	1 June 2020	13 September 2022
John Lewis	Non-Executive Director	26 October 2020	11 February 2022

## PRINCIPAL ACTIVITIES

During the financial year ended 30 June 2022 the Company's primary focus was to complete the acquisition of the Black Range Project in Victoria, Australia and achieve re-admission to the Official List of the ASX. Following successful re-admission to the ASX, the Company turned its attention to advancing development of the newly acquired Black Range Project and expanding its portfolio with the acquisition of the Mitre Hill Project.

#### DIVIDENDS

There were no dividends paid, recommended, or declared during the current or previous financial year.

## REVIEW OF OPERATIONS

Resource Base is a strategic metals explorer targeting clay hosted REE and VHMS in Victoria and South Australia. The Company's flagship project is the Mitre Hill Project in South Australia's premier rare earth elements (REE) district. The Company is focussed on its exploration at its two 100% owned Projects, being the Mitre Hill Project and the Black Range Project.

On 12 July 2021, the ASX admitted the Company to trade its shares on the ASX main board following the completion of an over-subscribed initial public offer (IPO) which raised \$5,500,000 pursuant to the Prospectus dated 7 May 2021.

The Black Range Project was settled on 2 July 2021 with the Consideration shares issued by the Company to the Vendor and the applicable transfer documentation with respect to EL4590 was completed and lodged Earth Resources Regulation (Victoria) for processing.

On 23 December 2021, the Company finalised the acquisition of 100% of Mitre Hill Pty Ltd (Mitre Hill), the owner of one (1) strategic Exploration Licence and four (4) strategic Exploration Licence Applications over ground located within the Murray Basin in Victoria and South Australia, prospective for ionic clay hosted Rare Earth Elements (REE) mineralisation (Mitre Hill Project).



## Mitre Hill Project

## Background

On 27 September 2021, Resource Base announced that it had executed a binding term sheet to acquire 100% of Mitre Hill Pty Ltd (Mitre Hill), the owner of five (5) strategic Exploration Licence Applications over ground located within the Murray Basin in Victoria and South Australia, prospective for ionic clay hosted Rare Earth Elements (REE) mineralisation (Mitre Hill Project). The acquisition was finalised on 23 December 2021.

Post-acquisition, the Company has submitted a further (25) applications for Exploration Licences in Victoria expanding the Mitre Hill Project to 7,022km<sup>2</sup> of land prospective for clay hosted Rare Earth Elements (REE) within the southern margin of the Murray Basin, the Project consists of one (4) granted tenements and twenty-five (25) applications in Victoria and one (1) granted tenement in South Australia.

Upon granting of all tenements Mitre Hill will hold the largest position within a potential emerging Clay hosted Rare Earth precinct located in the southern margin of the Murray Basin across Victoria and South Australia. Refer figures 1 and 2 below for the regional setting, and tenement locations.



Figure 1: Regional setting of the Mitre Hill Project



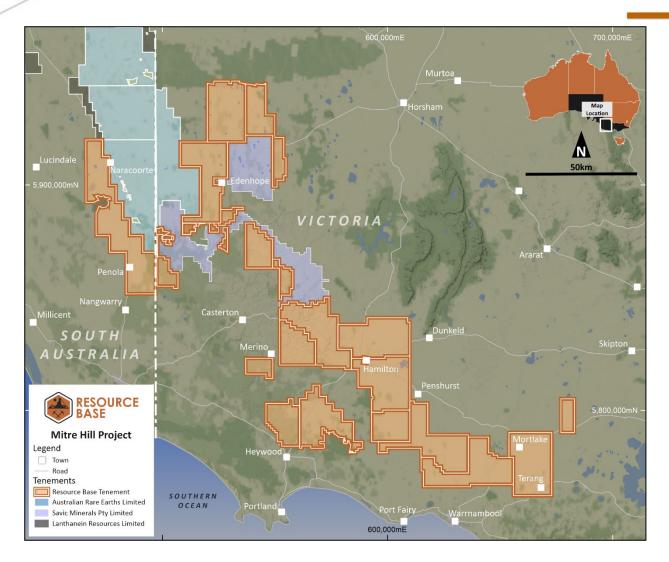


Figure 2: Map showing Mitre Hill tenements and AR3 and Savic tenement areas

## **Exploration Activities**

The Company commenced exploration activities in January 2022 with the initial broadly spaced drilling along roadside reserves on tenement EL007646 commencing in March 2022.

The results released on 18 May 2022, confirmed the potential for broader occurrence of REE across the Southern Murray Basin, consistent with the Company's geological hypothesis, which formed the basis for the Company's strategy to expand tenement holdings.

Following from the positive results of the initial roadside drilling, the Company commenced step out drilling in the northwest area of Mitre Hill Project Tenement EL007646 where the higher-grade clay hosted REE mineralisation was discovered.

Results from 56 of the 125 air-core holes drilled in the step out program on farmland within EL007646 were received from the Bureau Veritas assay laboratory in Adelaide. See Table 1 below for a selection of notable intersections.



**Table 1: Notable Intersections** 

Hole ID	Depth From	Thickness (m)	TREO_ppm	NdPr Oxides ppm
MHAC220087	3	3	508	91.2
MHAC220028	4	3	473	89.3
MHAC220088	3	3	470	93.8
MHAC220089	5	2	918	203.8
MHAC220032	3	2	889	186.2
MHAC220082	4	2	821	182.1
MHAC220061	7	1	1,134	251.4
MHAC220076	8	1	1,071	233.7
MHAC220060	6	1	1,028	223.2

From the 56 holes currently assayed 53 holes intercepted REE mineralisation grade above 350ppm TREO or 95% of holes assayed to date intercepted REE mineralisation grade above 350ppm TREO with maximum intercept grade being 1,397ppm TREO. Refer figure 3 below for location of drilling and intercepted mineralisation.

The mineralisation is very shallow with an average depth to the upper boundary of the Mineralisation only 5m and occurs in clayey sediments located proximal to the upper boundary of an underlying limestone unit which is known to be very widespread throughout the region.

These results prove the consistency of mineralisation and gives the exploration team confidence in planning step out drilling from broadly spaced reconnaissance programs utilising easily accessible roadsides.

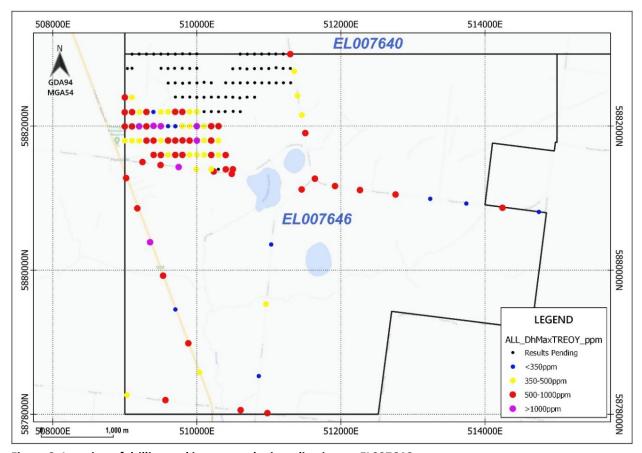


Figure 3: Location of drilling and intercepted mineralisation on EL007646



Air core drilling continues on high priority tenement EL007647, refer figure 4 below, located closely to and along strike from AR3's Red Tail and Yellow Tail JORC compliant clay hosted REE resources.

Initially broad spaced drilling along existing road accesses is being undertaken.

Samples from the first 15 holes have now been shipped to the laboratory for analysis with results expected during October.

## Black Range Project

### Background

The Black Range Project (124km2) in Victoria's premier porphyry and VHMS target district, the Mount Stavely Volcanic Complex (MSVC) in Western Victoria, captures three fault-bound segments of the MSVC volcanics with a combined strike length of approximately 55 kilometres. The Project includes the advanced Eclipse prospect which is prospective for copper, gold and zinc.

The Mount Stavely Volcanic Complex is considered an analogue of the Mt Read Volcanics in Tasmania, which is host to a number of world-class VHMS deposits (Rosebery, Hellyer, Que River), the giant Mt Lyell Cu-Au deposit, and the Henty Au deposit.

Numerous other targets, including Anomaly F, Honeysuckle, Anomaly K and Mt Bepcha are associated with MSVC rocks across the tenement but have seen little work to date.

Petrological studies indicate that important VHMS style hydrothermal alteration and is well developed on the Eclipse prospect. Resource Base will utilise systematic geophysics, drilling and geochemical analyses combined with petrological and hyperspectral SWIR alteration mapping to vector towards zones with high mineralisation potential as identified from comparison with known VHMS deposits in the Mt Read Volcanics and around the world.

## **Exploration Activities**

During the year the company commenced a large-scale geophysical survey program, designed to test the priority target area between the Eclipse and New Moon prospects, a 4km strike of defined volcanic graben which is host to the Eclipse prospect.

The Preliminary results, released on 18 November 2021, from the Gravity and IP/Resistivity geophysical survey programs have identified numerous target areas to be tested. This preliminary gravity data has proven useful in understanding geology of the Eclipse Prospect area, particularly under Grampians Sandstone cover and when combined with magnetic data.

Combined interpretation of IP/Resistivity, Gravity and Magnetic geophysical data sets has identified a new zone of interest on the western margin of the Eclipse Basin (refer announcement on 18 November 2021 for more details).

Following on from the geophysics program initial air-core drilling commenced at the Black Range Project mid November 2021 and concluded mid-December. The Company completed 1,800 meters of air-core drilling under the initial program with the continuation of this initial ~3,000m drill program commencing in February. The Company drilled a further 1,500m located in the southeast portion of the tenement.

The geological features observed from the initial phase of air-core drilling in the Eclipse area of the Company's Black Range Project were highly encouraging. A new prospect, the Nebula Prospect, has been defined over an IP anomaly approximately 800m in length situated some 750m East of the Eclipse Prospect.

As announced year end on 28 July 2022, further drilling intercepted sulphide rich zone of alteration on the Callisto target approximately 2km south of the Eclipse and Nebula mineralisation.



Ongoing work will aim to fingerprint the mineralisation with elemental isotope studies and geophysics to determine if it forms part of the VHMS occurring at Eclipse and Nebula. If so, this will help vector towards prospective geological horizons to the South, away from known mineralisation.

#### FINANCIAL POSITION

The company made a loss for the year of \$2,190,286 (2021: \$1,659,785). Cash reserves were \$2,143,967 (30 June 2021: \$97,937) representing an increase of \$2,046,030.

#### CORPORATE ACTIVITIES

On 12 July 2021, Mr Paul Hissey was appointed as Non-Executive Director.

On 12 July 2021, the ASX admitted the Company to trade its shares on the ASX main board following the completion of an over-subscribed initial public offer (IPO) which raised \$5,500,000 pursuant to the Prospectus dated 7 May 2021.

The IPO and re-quotation on the ASX was a condition precedent of the agreement to acquire the Black Range Project (EL4590) from Navarre Minerals Limited which was entered into on 16 February 2021.

Additionally, as part of the IPO the Company settled a range of debts with ASIPAC into 1,685,640 Shares and 1,685,640 Options and with former Directors of the Company into 278,898 shares in the restructured company.

A total of 27,500,000 Shares were issued at a price of \$0.20 per Share under the Offer, and a total of 10,154,538 Shares and 9,685,640 Options were issued upon settlement of the Offer pursuant to secondary offers and issues as detailed in the Company's Prospectus.

As a result, the completion of the IPO the Black Range Project was settled and the transfer of EL4590 was completed and lodged with the local authority.

On 27 September 2021, the Company announced the execution of a binding term sheet for the material acquisition of five exploration licence applications over ground located within the Murray Basin across Victoria and South Australia, totalling a significant package of 1,380km2 (collectively the Mitre Hill Project) with potential to be prospective for ionic clay hosted Rare Earth Elements (REE).

The Company also announced firm commitments had been received to raise \$1.2 million through the issue of six (6) million shares at an issue price of \$0.20 per share, being a 4.1% premium to the 14-day VWAP, to progress exploration work as the Exploration Licence Applications are granted.

On 28 September 2021, the Company announced it had appointed Mr Shannon Green as Executive Chairman and CEO on a full-time basis.

On 1 December 2021, the Company announced the appointment of Ms Ailsa Osborne as Chief Financial Officer effective immediately and Company Secretary effective 1 January 2022 following the resignation of Ms Shannon Coates as Company Secretary.

On 11 February 2022, the Company announced the resignation of Non-Executive Director John Lewis, effective immediately.

On 21 March 2022, with effect from the commencement of business the companies share register was transferred from Link Market Services Ltd to Computershare Investor Services Pty Limited



On 27 April 2022, the Company announced the establishment of an Unmarketable Parcel Sale Facility for shareholders who held less than A\$500 worth of fully paid ordinary shares in the Company. The completion of the of the Unmarketable Parcel share sale was announced on 30 June 2022, a total of 147,300 shares were sold under the Facility, from 343 holders of Unmarketable Parcels at a price of \$0.1394 per share.

On 20 May 2022, the Company announced the appointment of BDO Audit (WA) Pty Ltd (BDO) as the Company's auditor with effect immediately. This appointment followed the resignation of Elderton Audit Pty Ltd (Elderton) and ASIC's consent to same.

#### EVENTS SUBSEQUENT TO REPORTING DATE

On 23 August 2022, the Company advised that, 2,000,000 Tranche 1 Performance Rights forming part consideration for the acquisition of 100% interest in Mitre Hill Pty Ltd vested and could therefore be exercised by the relevant holder. The expiry date for the Performance Rights is 22 September 2025.

On 13 September 2022, the Company announced the resignation of Executive Chairman and CEO Mr Shannon Green effective immediately. Mr Jamie Myers was appointed as Non-Executive Chairman and Ms Ailsa Osborne, the Company's CFO and Company Secretary stepped onto the Board.

There have been no other transactions or events of a material and unusual nature likely, in the opinion of the Directors of the Company, to significantly affect the operations of the Company, the results of those operations, or the state of affairs of the Company in future financial years.

## LIKELY DEVELOPMENTS AND EXPECTED RESULTS OF OPERATIONS

Information on likely developments in the operations of the consolidated entity and the expected results of operations have not been included in this report because the directors believe it would be likely to result in unreasonable prejudice to the consolidated entity.

## **ENVIRONMENTAL REGULATION**

The economic entity holds participating interests in a number of mining and exploration tenements. The various authorities granting such tenements require the tenement holder to comply with the terms of the grant of the tenement and all directions given to it under those terms of the tenement. There were no breaches of these regulations during the 2022 or 2021 financial year.

## AUDITOR'S INDEPENDENCE DECLARATION

A copy of the auditor's independence declaration as required under section 307C of the Corporations Act 2001 forms part of the Directors' Report and is included on page 20.

## DIRECTOR AND COMPANY SECRETARY INFORMATION

Mr James Myers | Non-Executive Chairman

Appointed 1 June 2020

**Qualifications:** Nil

Other current directorships: NorTech Strategic Minerals Limited, Alice Queen Limited (ASX:AQX)

Former directorships (last 3 years): Pathfinder Resources Ltd (ASX: PF1)

Interests in Shares and Options over Shares in the Company: 100,000 shares and 1,500,000 options held indirectly

Mr Myers has over 15 years' experience in numerous equities dealing and corporate advisory roles specifically focused on providing capital and deal generation for the small-cap sector. Mr Myers is the founder of and Managing Director of Molo Capital.



Mr Myers has extensive small cap experience, most recently working side-by-side with experienced Executive Chairman, Mr Shannon Green, in the re-organisation, recapitalisation and marketing of Lindian Resources Limited (ASX: LIN) (ASX: LIN) and Pathfinder Resources Ltd (ASX: PF1).

Mr Paul Hissey | Non-Executive Director

Appointed 12 July 2021

Qualifications: Bachelor of Science (Hons) in Applied Geology, Graduate Diploma in Applied Finance, MBA.

Other current directorships: Nil. Former directorships (last 3 years): Nil

Interests in Shares and Options over Shares in the Company: Nil

Mr Hissey has more than 20 years' experience in the resources sector, split evenly between both mining and capital markets. He commenced his career working in numerous open pit and underground, base and precious metals operations in North Queensland, and lead the mine geology team at the world class Olympic Dam deposit in South Australia for BHP. In addition, Mr Hissey worked as a UK-based technical consultant on a range of commodities through Europe and Africa conducting due diligence and resource estimates, before returning to the Victorian gold fields as a resource geologist and eventually transitioning to equities markets.

Mr Hissey spent a combined 10 years as a rated equity analyst with Goldman Sachs and Royal Bank of Canada writing institutional research on the full suite of Australian publicly listed mining companies providing extensive exposure to not only leading mining companies and their executives but also resource investors worldwide. Mr Hissey is Currently Chief Financial Officer of ASX listed exploration company Navarre Minerals Limited.

He holds a Bachelor of Science (Hons) in Applied Geology from the University of South Australia as well as a Graduate Diploma in Applied Finance from Kaplan and an MBA from the Chifley Business School (La Trobe University). Mr Hissey has been a Member of the AusIMM for more than 20 years.

Ms Ailsa Osborne | Executive Director, CFO and Company Secretary

Appointed CFO on 1 December 2021, Company Secretary on 1 January 2022 and Executive Director 13 September 2022

Qualifications: B Buss. CPA

Other current directorships: XIr8 Limited Former directorships (last 3 years): Nil

Interests in Shares and Options over Shares in the Company: 10,000 shares held indirectly

Ms Osborne has more than 17 years of professional experience in the mineral resources industry. Ms Osborne most recently was Chief Financial Officer and Company Secretary of Pathfinder Resources Limited (ASX:PF1) and has held senior finance roles in a number of listed companies operating in Australia and Internationally including, South America, Indonesia, and Africa.

Ms Osbornes qualifications include, CPA, BComm. Accounting and Business Law, and a Graduate Diploma of Applied Corporate Governance and Risk Management.

Mr Shannon Green | Executive Chairman & CEO

Appointed 1 June 2020, Resigned 13 September 2022

**Qualifications:** Qld SSE Mine Managers Certificate, Graduate Diploma Mining Engineering, Diploma of Mining (Surface & underground) and a Diploma of (Finance)

(Surface & underground) and a Diploma of (Finance)

Other current directorships: NorTech Strategic Minerals Limited, XLR8 Metals Limited

Former directorships (last 3 years): Pathfinder Resources Ltd (ASX: PF1), Lindian Resources Limited (ASX: LIN)

Interests in Shares and Options over Shares in the Company: 1,500,000 options held indirectly



Mr Green has considerable corporate experience includes, project transactions, capital raisings, marketing, technical and commercial due diligence experience. Mr Green has over 20 years mining and project development, corporate, resource development and mining operations experience, with extensive experience working in Africa and Australia having managed several significant projects from Feasibility through construction and into operation and held senior leadership roles with several Australian iron ore and gold mining operations.

## Mr John Lewis | Executive Director

Appointed 26 October 2020, Resigned 11 February 2022

Qualifications: B Buss. CA
Other current directorships: Nil
Former directorships (last 3 years): Nil

Interests in Shares and Options over Shares in the Company: Nil

Mr Lewis is a Chartered Accountant with, in excess of 25 years post qualification experience. Mr Lewis spent 15 years working in the Accounting Profession mainly in the area of Corporate Reconstruction for firms including Deloitte.

For the past 15 years, Mr Lewis has held numerous positions in the mining industry including as CFO and Company Secretary of Canyon Resources Limited and also Geopacific Resources Ltd where he managed a reverse takeover of the Company.

## Ms Shannon Coates | Company Secretary

Appointed 1 July 2020, Resigned 1 January 2022

Ms. Coates has over 25 years' experience in corporate law and compliance. Shannon is currently company secretary to a number of ASX listed companies and has provided company secretarial and corporate advisory services to boards across a variety of industries, including mineral resources, oil & gas, financial services, manufacturing and technology both in Australia and internationally.

#### MEETINGS OF DIRECTORS

The number of meetings of the company's Board of Directors ('the Board') held during the year ended 30 June 2022, and the number of meetings attended by each director were:

Director	Directors' meetings		
	Held while in office	Attended	
Shannon Green	4	4	
Jamie Myers	4	4	
Paul Hissey	4	4	
John Lewis	3	3	

## REMUNERATION REPORT (Audited)

The report details the nature and amount of remuneration for the Key management personnel of Resource Base Limited in accordance with the requirements of the Corporations Act 2001 and its Regulations. It also provides the remuneration disclosures required by Aus 25.4 to Aus 25.7.2 of AASB 124 Related Party Disclosures, which have been transferred to the Remuneration report in accordance with Corporations regulation 2M.6.04. For the purposes of this report, the term "executive" encompasses all directors of the Company.



Remuneration consists of a fixed remuneration and a long-term incentive portion as considered appropriate. The Board believes that options are an effective remuneration tool which preserves the cash reserves of the company whilst providing valuable remuneration.

The remuneration report is set out under the following main headings:

- Principles used to determine the nature and amount of remuneration
- Details of remuneration
- Executive service agreements
- Non-executive director service contracts
- Share-based compensation
- Additional information
- Additional disclosures relating to key management personnel

## Principles used to determine the nature and amount of remuneration

The Board has structured a remuneration framework that is market competitive and complementary to the reward strategy of the consolidated entity and company.

The reward framework is designed to align rewards to shareholders' interests. The Board have considered that it should seek to enhance shareholders' interests by:

- focus on sustained growth in shareholder wealth through growth in share price, and delivering constant or increasing return on assets as well as focusing the directors on key non-financial drivers of value; and
- attracting and retains high calibre executives.

In accordance with best practice corporate governance, the structure of non-executive director and executive director remuneration is separate.

#### Non-executive directors' remuneration

Non-executive directors' fees are paid within an aggregate limit which is approved by the shareholders from time to time. Retirement payments, if any, are agreed to be determined in accordance with the rules set out in the Corporations Act at the time of the Directors retirement or termination. Non-Executive Directors remuneration may include an incentive portion of bonuses and/or options as considered appropriate by the Board, which may be subject to shareholder approval in accordance with the ASX listing rules.

The amount of aggregate remuneration sought to be approved by shareholders and the manner in which it is apportioned amongst directors is reviewed annually. The Board considers the amount of director fees being paid by comparable companies with similar responsibilities and the experience of the non-executive directors when undertaking the annual review process.

The Company determines the maximum amount for remuneration, including thresholds for share-based remuneration, for directors by resolution. Currently, the maximum amount of remuneration allocated to all non-executive directors approved by shareholders is \$300,000. Further details regarding components of director and executive remuneration are provided in the notes to the financial statements. Included in the current year are shareholder approved one off bonus payments and options issued in accordance with the IPO Prospectus dated 7 May 2021 bringing the current year over the annual maximum allocation of \$300,000.

#### Executive remuneration

In determining the level and make up of executive remuneration, the Board negotiates a remuneration to reflect the market salary for a position and individual of comparable responsibility and experience. Due to the limited size of the Company and of its operations and financial affairs, the use of a separate remuneration committee is not considered appropriate. Remuneration is regularly compared with the external market by participation in industry surveys and during recruitment activities generally. If required, the Board may engage an external consultant to provide independent advice in the form of a written report detailing market levels of remuneration for comparable executive roles.



Company performance, shareholder wealth and director and executive remuneration

The remuneration policy has been tailored to increase goal congruence between shareholders, directors and executives. The achievement of this aim has been through the issue of options to directors to encourage the alignment of personal and shareholder interests. The recipients of the options are responsible for growing the Company and increasing shareholder value. If they achieve this goal, the value of the options granted to them will also increase. Therefore, the options provide an incentive to the recipients to remain with the Company and to continue to work to enhance the Company's value.

#### Use of remuneration consultants

The company has not made use of remuneration consultants during the current or prior financial years.

Voting and comments made at the company's 16<sup>th</sup> December 2021 Annual General Meeting ('AGM')
On 16 December 2021 the Remuneration Report was approved unanimously on the show of hands. The proxies exercised by the Chairman were 96.62% in support of the adoption of the remuneration report for the year ended 30 June 2021. The company did not receive any specific feedback at the AGM regarding its remuneration practices.

## Details of remuneration

#### Amounts of remuneration

Details of the remuneration of key management personnel of the consolidated entity are set out in the following tables.

			Post		Equity Settled	
	Short Term Em	ployment	Employment	Termination	Share Based	
30 June 2022	Benefit	ts	Benefits	Benefits	Payments	Total
			Super-			
	Salary & Fees	Bonus <sup>2</sup>	annuation	Salary	Options	
	\$	\$	\$	\$	\$	\$
Non-Executive Directors						
Jamie Myers	50,000	100,000	5,000	-	221,742	376,742
John Lewis	53,667	100,000	5,367	-	221,742	380,776
Paul Hissey	50,000	-	5,000	-	-	55,000
Executives						
Shannon Green <sup>1</sup>	305,227	100,000	5,000	-	221,742	631,969
Ian Cameron	129,231	-	12,000	-	-	141,231
Ailsa Osborne	113,077	-	10,500	-	-	123,577
Total Remuneration	701,202	300,000	42,867	-	665,226	1,709,295

<sup>1.</sup> Mr Green was appointed 1 June 2020 and resigned 13 September 2022

<sup>2.</sup> A one off cash bonus was granted each to Messrs Green, Myers and Lewis in recognition of their effort and time spent in preparing for the IPO.



30 June 2021	Short Term Emp Benefits	•	Post Employment Benefits Super-	Termination Benefits	Equity Settled Share Based Payments	Total
	Salary & Fees \$	Bonus \$	annuation \$	Salary \$	Options \$	\$
Non-Executive Directors						-
Jamie Myers	50,000	-	4,750	-	-	54,750
Michael Kennedy	3,285	-	-	-	-	3,285
Executive Directors						
Shannon Green	162,500	-	14,250	-	-	176,750
John Lewis	33,333	-	3,167	-	-	36,350
Total Remuneration	249,118	-	22,167	-	-	271,285

The proportion of remuneration linked to performance and the fixed proportion are as follows:

	Fixed remuneration		At risk - S	At risk - STI		At risk - LTI	
	2022	2021	2022	2021	2022	2021	
	%	%	%	%	%	%	
Non-Executive Directors						-	
Jamie Myers	15	100	27	-	59	-	
Paul Hissey	100	-	-	-	-	-	
Michael Kennedy	-	100	-	-	-	-	
Executive Directors						-	
Shannon Green	49	100	16	-	49	-	
John Lewis	17	100	28	-	55		

## Executive service agreements (ESA)

Remuneration and other terms of employment for key management personnel are formalised in the Executive Service Agreements (ESA). Details of these agreements are as follows:

Name: Shannon Green

Title: Executive Chairman and Chief Executive Officer

Agreement commenced: 1 June 2020

Agreement ceased 13 September 2022

Details: \$300,000 per year plus statutory superannuation

Name: Ian Cameron

Title: Exploration Manager Agreement commenced: 1 November 2021

Details: \$180,000 per year plus statutory superannuation

Name: Ailsa Osborne

Title: Chief Financial Officer and Company Secretary

Agreement commenced: 1 December 2021

Details: \$180,000 per year plus statutory superannuation

## **Termination by the Company**

The Company may terminate the Executives employment without reason, by giving three (3) months' written notice and making a payment equal to three (3) months' salary, immediately by making payment of six (6) months' salary, or immediately if the Executive is convicted of any major criminal offence which brings the Company or its related body corporate into disrepute. The Company may otherwise terminate the Executive by giving on (1) month's written notice if the Executive:



- (i) is or becomes incapacitated by illness or injury for a period of two consecutive months (or any periods aggregating to two months in 12 months);
- (ii) is or becomes unsound of mind;
- (iii) commits any serious or persistent breach of any of the provisions contained in the Executive Service Agreement (ESA)that are not remedied within 14 days;
- (iv) is absent in, or demonstrates incompetence with regard to the performance of the Executive's duties under the ESA, or is neglectful of any duties under the ESA or otherwise does not perform all duties under this Agreement in a satisfactory manner, (provided the Executive is provided with a reasonable opportunity to remedy the specific matters complained of by the Board);
- (v) commits or becomes guilty of any Gross Misconduct; or
- (vi) refuses or neglects to comply with any lawful reasonable direction or order by the Company.

#### **Termination by the Executive**

The Executive may at their discretion, terminate the ESA if:

- (i) The Company commits any serious of persistent breach of the provisions contained in the ESA and the breach is not remedied within 28 days; or
- (ii) by giving three (3) months' written notice to the Company.

#### Expenses

The Company will reimburse the Executive for all reasonable expenses incurred by them in the performance of all duties in connection with the business of the Company.

The EAS otherwise contains provisions considered standard for an agreement of its nature (including representations and warranties and confidentiality provisions).

#### Non-executive director service contracts

On appointment to the Board all non-executive directors enter into a service agreement with the Company in the form of a letter of appointment. The term of appointment of all non-executive directors is subject to re-nomination and re-election and Annual General Meetings and all non-executive directors are expected to serve a minimum term of three years. There is no notice period required by non-executive directors and non-executive directors are not entitled to annual or long service leave benefits.

#### Share-based compensation

## Issue of shares

There were no shares issued to directors and other key management personnel as part of compensation during the year ended 30 June 2022.

#### **Options**

A total of 4,500,000 options were issued to Directors as compensation during the financial year ended 30 June 2022. As disclosed in the Prospectus dated 5 May 2021 the issue of these options was subject to the Company obtaining conditional approval from the ASX for admission to the Official List.

The valuation of the share-based payment transactions is measured by reference to fair value of the equity instruments at the date at which they are granted. The fair value has been determined using the Black-Scholes model, taking into account the terms and conditions upon which the options were granted.



The following inputs were used to value the options on issue:

	Shannon Green	James Myers	John Lewis
Fair value per option	\$0.1478	\$0.1478	\$0.1478
Number of options	1,500,000	1,500,000	1,500,000
Grant date	11 Feb 21	11 Feb 21	11 Feb 21
Expiry date	5 July 26	5 July 26	5 July 26
Exercise price	\$0.20	\$0.20	\$0.20
% vested	100%	100%	100%
Expected volatility	100%	100%	100%
Implied option life	5 years	5 years	5 years
Expected dividend yield	Nil	Nil	Nil
Risk free rate	0.41%	0.41%	0.41%
Underlying share price at grant date	\$0.20	\$0.20	\$0.20

## Additional information

The earnings of the consolidated entity for the five years to 30 June 2022 are summarised below:

	2022 \$	2021 \$	2020 \$	2019 \$	2018 \$
Loss before income tax	(2,190,286)	(1,659,785)	(897,898)	(886,510)	(681,942)
Loss)after income tax Share price at financial year end (\$)	(2,190,286)	(1,659,785)	(897,898)	(886,510)	(681,942)
*	0.130	-	-	-	0.028
Basic loss per share (cents per share)	(4.36)	(6.97)	(3.27)	(3.22)	(2.48)

<sup>\*</sup> The company was suspended from official quotation at 30 June 2020 and was removed from the Official List of ASX on 20 November 2020 and was subsequently requoted on the Official List of the ASX on 12 July 2021 after a successful IPO.



## Additional disclosures relating to key management personnel

## Shareholding

The movement during the reporting period in the number of ordinary shares in Resource Base Limited held directly, indirectly or beneficially, by each key management personnel including their related parties, is as follows:

,,	Held at start of the year or date of	Granted as		Held at the end of the year or date of
	appointment	compensation	Purchases	resignation
	number	number	number	number
Non-Executive Directors				
Jamie Myers	-	-	100,000	100,000
John Lewis	-	-	-	-
Paul Hissey	-	-	-	-
Executives				
Shannon Green	-	-	-	-
lan Cameron	-	-	-	-
Ailsa Osborne	10,000	-	-	10,000
	10,000	-	-	110,000

#### Options

The movement during the reporting period in the number of options in Resource Base Limited held directly, indirectly or beneficially, by each key management personnel including their related parties, is as follows:

	Held at start of the			Held at the end of	
	year or date of Granted as		the year or date		
	appointment	compensation	Purchases	resignation	
	number	number	number	number	
Non-Executive Directors					
Jamie Myers	-	1,500,000 <sup>1</sup>	-	1,500,000	
John Lewis	-	1,500,000 <sup>1</sup>	-	1,500,000	
Paul Hissey	-		-	-	
Executives					
Shannon Green	-	1,500,000 <sup>1</sup>	-	1,500,000	
lan Cameron	-	-	-	-	
Ailsa Osborne	-	-	-	-	
	=	4,500,000 <sup>1</sup>	=	4,500,000	

<sup>1.</sup> Options granted pursuant to the Prospectus dated 5 May 2021.

- End of Remuneration Report -

## SHARES UNDER OPTION

There were no unissued ordinary shares of Resource Base Limited under option outstanding at 30 June 2022.

## SHARES ISSUED ON THE EXERCISE OF OPTIONS

There were no ordinary shares of Resource Base Limited issued on the exercise of options during the year ended 30 June 2022 and up to the date of this report.



## DIRECTORS REPORT

FOR THE YEAR ENDED 30 JUNE 2022

## INDEMNITY AND INSURANCE OF OFFICERS

The company has indemnified the directors and executives of the company for costs incurred, in their capacity as a director or executive, for which they may be held personally liable, except where there is a lack of good faith.

#### INDEMNITY AND INSURANCE OF AUDITOR

The company has not, during or since the end of the financial year, indemnified or agreed to indemnify the auditor of the company or any related entity against a liability incurred by the auditor.

During the financial year, the company has not paid a premium in respect of a contract to insure the auditor of the company or any related entity.

### PROCEEDINGS ON BEHALF OF THE COMPANY

No person has applied to the Court under section 237 of the Corporations Act 2001 for leave to bring proceedings on behalf of the company, or to intervene in any proceedings to which the company is a party for the purpose of taking responsibility on behalf of the company for all or part of those proceedings.

#### NON-AUDIT SERVICES

There were no other non-audit services provided during the financial year by the auditor. During the financial year ended 30 June 2021, BDO Corporate Finance prepared the Independent Experts Report on Deferred Consideration included the IPO Prospectus dated 7 May 2021

There are no officers of the company who are former partners of BDO Audit (WA) Pty Ltd.

## AUDITOR'S INDEPENDENCE DECLARATION

A copy of the auditor's independence declaration as required under section 307C of the Corporations Act 2001 is set out immediately after this directors' report.

#### **AUDITOR**

BDO Audit (WA) Pty Ltd continues in office in accordance with section 327 of the Corporations Act 2001.

This report is made in accordance with a resolution of directors, pursuant to section 298(2)(a) of the Corporations Act 2001.

On behalf of the Directors,

James Myers | Non-Executive Chairman

21 September 2022



Tel: +61 8 6382 4600 Fax: +61 8 6382 4601 www.bdo.com.au Level 9, Mia Yellagonga Tower 2 5 Spring Street Perth WA 6000 PO Box 700 West Perth WA 6872 Australia

## DECLARATION OF INDEPENDENCE BY ASHLEIGH WOODLEY TO THE DIRECTORS OF RESOURCE BASE LIMITED

As lead auditor of Resource Base Limited for the year ended 30 June 2022, I declare that, to the best of my knowledge and belief, there have been:

- 1. No contraventions of the auditor independence requirements of the *Corporations Act 2001* in relation to the audit; and
- 2. No contraventions of any applicable code of professional conduct in relation to the audit.

This declaration is in respect of Resource Base Limited and the entity it controlled during the period.

Ashleigh Woodley

Director

BDO Audit (WA) Pty Ltd

Perth, 21 September 2022





# CONSOLIDATED STATEMENT OF PROFIT OR LOSS AND OTHER COMPREHENSIVE INCOME

		30 Jun 2022	30 Jun 2021
	Notes	\$	\$
Continuing Operations			
Revenue	4	-	2,466
Interest revenue		224	2,711
Expenses			
Compliance and regulatory costs		(87,883)	(171,030)
Consulting and professional fees		(51,700)	(574,057)
Employee benefits	4	(644,435)	(271,285)
Share based payments expense	14	(949,915)	-
Other expenses		(447,244)	(155,810)
Finance costs	4	(9,333)	(36,670)
Loss before income tax expense from continuing operations		(2,190,286)	(1,203,675)
Income tax expense	5	-	-
Loss after income tax expense from continuing operations		(2,190,286)	(1,203,675)
Loss after income tax expense from discontinued operations	6	-	(456,110)
Loss after income tax expense for the year attributable to the owners of Resource Base Limited		(2,190,286)	(1,659,785)
Other comprehensive income for the year, net of tax		-	-
Total comprehensive loss for the year attributable to the owners of Resource Base Limited		(2,190,286)	(1,659,785)
Earnings per share for loss from continuing operations attributable to the owners of Resource Base Limited			
Basic loss per share (cents per share)	28	(4.36)	(5.05)
Diluted loss per share (cents per share)	28	(4.36)	(5.05)
Earnings per share for loss from discontinued operations attributable to the owners of Resource Base Limited			
Basic loss per share (cents per share)	28	-	(1.91)
Diluted loss per share (cents per share)	28	-	(1.91)
Earnings per share for loss attributable to the owners of Resource Base Limited			
Basic loss per share (cents per share)	28	(4.36)	(6.97)
Diluted loss per share (cents per share)	28	(4.36)	(6.97)

The above consolidated statement of profit or loss and other comprehensive income is to be read in conjunction with the accompanying notes.





## CONSOLIDATED STATEMENT OF FINANCIAL POSITION

Cash and cash equivalents         7         2,143,967         97,937           Trade and other receivables         -         21,719           Other assets         27,964         -           Total current assets         2,171,931         119,656           Non-current assets         -         -           Exploration and evaluation         8         4,814,226         -           Plant and equipment         9         377,187         -           Other assets         10,000         -           Total non-current assets         5,201,413         -           Total assets         7,373,344         119,656           Liabilities         -         -           Current liabilities         -         -           Trade and other payables         10         218,011         910,693           Provisions         49,937         -           Borrowings         11         9,759         3,428,938           Total current liabilities         277,707         4,339,631           Non-current liabilities         -         -           Borrowings         11         47,115         -           Total non-current liabilities         47,115         -         - </th <th></th> <th></th> <th>30 Jun 2022</th> <th>30 Jun 2021</th>			30 Jun 2022	30 Jun 2021
Current assets       7       2,143,967       97,937         Trade and other receivables       -       21,719         Other assets       27,964       -         Total current assets       2,171,931       119,656         Non-current assets       2,171,931       119,656         Non-current assets       -       -         Exploration and evaluation       8       4,814,226       -         Plant and equipment       9       377,187       -         Other assets       10,000       -         Total non-current assets       5,201,413       -         Total assets       7,373,344       119,656         Liabilities       20       218,011       910,693         Provisions       49,937       -         Provisions       49,937       -         Porrowings       11       9,759       3,428,938         Total current liabilities       277,707       4,339,631         Non-current liabilities       324,822       4,339,631         Not current liabilities       47,115       -         Total non-current liabilities       324,822       4,339,631         Net assets / (liabilities)       7,048,522       (4,219,975) <tr< th=""><th></th><th>Notes</th><th>\$</th><th>\$</th></tr<>		Notes	\$	\$
Current assets       7       2,143,967       97,937         Trade and other receivables       -       21,719         Other assets       27,964       -         Total current assets       2,171,931       119,656         Non-current assets       2,171,931       119,656         Non-current assets       -       -         Exploration and evaluation       8       4,814,226       -         Plant and equipment       9       377,187       -         Other assets       10,000       -         Total non-current assets       5,201,413       -         Total assets       7,373,344       119,656         Liabilities       20       218,011       910,693         Provisions       49,937       -         Provisions       49,937       -         Porrowings       11       9,759       3,428,938         Total current liabilities       277,707       4,339,631         Non-current liabilities       324,822       4,339,631         Not current liabilities       47,115       -         Total non-current liabilities       324,822       4,339,631         Net assets / (liabilities)       7,048,522       (4,219,975) <tr< td=""><td></td><td></td><td></td><td></td></tr<>				
Cash and cash equivalents         7         2,143,967         97,937           Trade and other receivables         -         21,719           Other assets         27,964         -           Total current assets         2,171,931         119,656           Non-current assets         -         -           Exploration and evaluation         8         4,814,226         -           Plant and equipment         9         377,187         -           Other assets         10,000         -           Total non-current assets         5,201,413         -           Total assets         7,373,344         119,656           Liabilities         -         -           Current liabilities         -         -           Trade and other payables         10         218,011         910,693           Provisions         49,937         -           Borrowings         11         9,759         3,428,938           Total current liabilities         277,707         4,339,631           Non-current liabilities         47,115         -           Borrowings         11         47,115         -           Total non-current liabilities         324,822         4,339,631				
Trade and other receivables         -         21,719           Other assets         2,77,964         -           Total current assets         2,171,931         119,656           Non-current assets         -         -           Exploration and evaluation         8         4,814,226         -           Plant and equipment         9         377,187         -           Other assets         10,000         -           Total non-current assets         5,201,413         -           Total assets         7,373,344         119,656           Current liabilities         -         -           Trade and other payables         10         218,011         910,693           Provisions         49,937         -           Borrowings         11         9,759         3,428,938           Total current liabilities         277,707         4,339,631           Non-current liabilities         47,115         -           Total non-current liabilities         47,115         -           Total liabilities         324,822         4,339,631           Net assets / (liabilities)         7,048,522         (4,219,975)           Equity         13         26,821,929         14,932,001	Current assets			
Other assets         27,964         -           Total current assets         2,171,931         119,656           Non-current assets         Exploration and evaluation         8         4,814,226         -           Plant and equipment         9         377,187         -           Other assets         10,000         -           Total non-current assets         5,201,413         -           Total assets         7,373,344         119,656           Liabilities         Trade and other payables         10         218,011         910,693           Provisions         49,937         -           Borrowings         11         9,759         3,428,938           Total current liabilities         277,707         4,339,631           Non-current liabilities         47,115         -           Total non-current liabilities         47,115         -           Total liabilities         324,822         4,339,631           Net assets / (liabilities)         7,048,522         (4,219,975)           Equity           Issued capital         13         26,821,929         14,932,001           Reserves         14         1,616,075         46,583           Accumulated losses <td< td=""><td>Cash and cash equivalents</td><td>7</td><td>2,143,967</td><td>97,937</td></td<>	Cash and cash equivalents	7	2,143,967	97,937
Total current assets   2,171,931   119,656	Trade and other receivables		-	21,719
Non-current assets  Exploration and evaluation 8 4,814,226 - Plant and equipment 9 377,187 - Other assets 10,000 - Total non-current assets 5,201,413 - Total assets 7,373,344 119,656  Liabilities  Current liabilities  Trade and other payables 10 218,011 910,693 Provisions 49,937 - Borrowings 11 9,759 3,428,938 Total current liabilities  Non-current liabilities  Non-current liabilities  Non-current liabilities  Total non-current liabilities  Sorrowings 11 47,115 - Total non-current liabilities  Total liabilities  At 7,115 - Total liabilities  Total liabilities 324,822 4,339,631  Net assets / (liabilities) 7,048,522 (4,219,975)  Equity  Equity  Esserves 14 1,616,075 46,583  Accumulated losses (21,388,845) (19,198,559)	Other assets		27,964	-
Exploration and evaluation 8 4,814,226 - Plant and equipment 9 377,187 - Other assets 10,000 - Total non-current assets 5,201,413 - Total assets 7,373,344 119,656  Liabilities  Current liabilities  Trade and other payables 10 218,011 910,693 Provisions 49,937 - Borrowings 11 9,759 3,428,938 Total current liabilities  Total current liabilities  Total current liabilities  Total non-current liabilities  Borrowings 11 47,115 - Total non-current liabilities  Total liabilities 324,822 4,339,631 Net assets / (liabilities) 7,048,522 (4,219,975)  Equity  Equity  Essued capital 13 26,821,929 14,932,001 Reserves 14 1,616,075 46,583 Accumulated losses (19,198,559)	Total current assets		2,171,931	119,656
Plant and equipment 9 377,187 - Other assets 10,000 - Total non-current assets 5,201,413 - Total assets 7,373,344 119,656  Liabilities Current liabilities Trade and other payables 10 218,011 910,693 Provisions 49,937 - Borrowings 11 9,759 3,428,938 Total current liabilities  Non-current liabilities  Non-current liabilities  Total non-current liabilities  Total liabilities  11 47,115 - Total non-current liabilities  Total liabilities 324,822 4,339,631  Net assets / (liabilities) 7,048,522 (4,219,975)  Equity  Issued capital 13 26,821,929 14,932,001  Reserves 14 1,616,075 46,583  Accumulated losses (19,198,559)	Non-current assets			
Plant and equipment 9 377,187 - Other assets 10,000 - Total non-current assets 5,201,413 - Total assets 7,373,344 119,656  Liabilities Current liabilities Trade and other payables 10 218,011 910,693 Provisions 49,937 - Borrowings 11 9,759 3,428,938 Total current liabilities  Non-current liabilities  Non-current liabilities  Total non-current liabilities  Total liabilities  11 47,115 - Total non-current liabilities  Total liabilities 324,822 4,339,631  Net assets / (liabilities) 7,048,522 (4,219,975)  Equity  Issued capital 13 26,821,929 14,932,001  Reserves 14 1,616,075 46,583  Accumulated losses (19,198,559)	Exploration and evaluation	8	4,814,226	-
Other assets         10,000         -           Total non-current assets         5,201,413         -           Total assets         7,373,344         119,656           Liabilities         Current liabilities           Trade and other payables         10         218,011         910,693           Provisions         49,937         -           Borrowings         11         9,759         3,428,938           Total current liabilities         277,707         4,339,631           Non-current liabilities         47,115         -           Total non-current liabilities         324,822         4,339,631           Net assets / (liabilities)         7,048,522         (4,219,975)           Equity           Issued capital         13         26,821,929         14,932,001           Reserves         14         1,616,075         46,583           Accumulated losses         (21,388,845)         (19,198,559)	Plant and equipment	9		-
Total non-current assets         5,201,413         -           Total assets         7,373,344         119,656           Liabilities         Current liabilities           Trade and other payables         10         218,011         910,693           Provisions         49,937         -           Borrowings         11         9,759         3,428,938           Total current liabilities         277,707         4,339,631           Non-current liabilities         47,115         -           Total non-current liabilities         47,115         -           Total liabilities         324,822         4,339,631           Net assets / (liabilities)         7,048,522         (4,219,975)           Equity           Issued capital         13         26,821,929         14,932,001           Reserves         14         1,616,075         46,583           Accumulated losses         (21,388,845)         (19,198,559)	Other assets		10,000	-
Total assets         7,373,344         119,656           Liabilities         Current liabilities           Trade and other payables         10         218,011         910,693           Provisions         49,937         -           Borrowings         11         9,759         3,428,938           Total current liabilities         277,707         4,339,631           Non-current liabilities         47,115         -           Total non-current liabilities         47,115         -           Total liabilities         324,822         4,339,631           Net assets / (liabilities)         7,048,522         (4,219,975)           Equity           Issued capital         13         26,821,929         14,932,001           Reserves         14         1,616,075         46,583           Accumulated losses         (21,388,845)         (19,198,559)	Total non-current assets		5,201,413	-
Liabilities         Current liabilities         Trade and other payables       10       218,011       910,693         Provisions       49,937       -         Borrowings       11       9,759       3,428,938         Total current liabilities       277,707       4,339,631         Non-current liabilities       11       47,115       -         Total non-current liabilities       47,115       -         Total liabilities       324,822       4,339,631         Net assets / (liabilities)       7,048,522       (4,219,975)         Equity         Issued capital       13       26,821,929       14,932,001         Reserves       14       1,616,075       46,583         Accumulated losses       (21,388,845)       (19,198,559)	Total assets			119,656
Borrowings         11         9,759         3,428,938           Total current liabilities         277,707         4,339,631           Non-current liabilities         31         47,115         -           Total non-current liabilities         47,115         -           Total liabilities         324,822         4,339,631           Net assets / (liabilities)         7,048,522         (4,219,975           Equity           Issued capital         13         26,821,929         14,932,001           Reserves         14         1,616,075         46,583           Accumulated losses         (21,388,845)         (19,198,559)	Current liabilities Trade and other payables	10		910,693
Total current liabilities         277,707         4,339,631           Non-current liabilities         11         47,115         -           Total non-current liabilities         47,115         -           Total liabilities         324,822         4,339,631           Net assets / (liabilities)         7,048,522         (4,219,975)           Equity           Issued capital         13         26,821,929         14,932,001           Reserves         14         1,616,075         46,583           Accumulated losses         (21,388,845)         (19,198,559)	Provisions		49,937	-
Non-current liabilities  Borrowings	Borrowings	11	9,759	3,428,938
Section   Sect	Total current liabilities		277,707	4,339,631
Total non-current liabilities 47,115 - Total liabilities 324,822 4,339,631  Net assets / (liabilities) 7,048,522 (4,219,975)  Equity  Issued capital 13 26,821,929 14,932,001  Reserves 14 1,616,075 46,583  Accumulated losses (21,388,845) (19,198,559)	Non-current liabilities			
Total liabilities 324,822 4,339,631  Net assets / (liabilities) 7,048,522 (4,219,975)  Equity  Issued capital 13 26,821,929 14,932,001  Reserves 14 1,616,075 46,583  Accumulated losses (21,388,845) (19,198,559)	Borrowings	11	47,115	-
Total liabilities 324,822 4,339,631  Net assets / (liabilities) 7,048,522 (4,219,975)  Equity  Issued capital 13 26,821,929 14,932,001  Reserves 14 1,616,075 46,583  Accumulated losses (21,388,845) (19,198,559)	Total non-current liabilities		47,115	
Net assets / (liabilities) 7,048,522 (4,219,975)  Equity  Issued capital 13 26,821,929 14,932,001  Reserves 14 1,616,075 46,583  Accumulated losses (21,388,845) (19,198,559)	Total liabilities		324,822	4,339,631
Issued capital       13       26,821,929       14,932,001         Reserves       14       1,616,075       46,583         Accumulated losses       (21,388,845)       (19,198,559)	Net assets / (liabilities)			
Issued capital       13       26,821,929       14,932,001         Reserves       14       1,616,075       46,583         Accumulated losses       (21,388,845)       (19,198,559)	Fauity			
Reserves 14 1,616,075 46,583 Accumulated losses (21,388,845) (19,198,559)		12	26 821 <u>020</u>	1/1 022 001
Accumulated losses (21,388,845) (19,198,559)				
		14		

The above consolidated statement of financial position is to be read in conjunction with the accompanying notes.



# FINANCIAL STATEMENTS FOR THE YEAR ENDED 30 JUNE 2022

## CONSOLIDATED STATEMENT OF CASH FLOWS

		30 Jun 2022	30 Jun 2021
	Notes	\$	\$
Cash flows from operating activities			
Receipts from customers (inc. GST)		-	2,466
Payments to suppliers and employees (inc. GST)		(1,873,531)	(1,262,372)
		(1,873,531)	(1,259,906)
Interest received		224	2,711
Interest and other finance costs paid		(9,333)	(36,670)
Net cash flows used in operating activities	27	(1,882,640)	(1,293,865)
Cash flows from investing activities			
Payments for exploration expenditure		(1,913,226)	(450,254)
Payments for plant and equipment		(327,032)	-
Net cash flows used in investing activities		(2,240,258)	(450,254)
Cash flows from financing activities			
Proceeds from share issue		6,700,000	350,048
Repayment of borrowings		(136,521)	-
Share issue costs		(394,551)	(21,000)
Proceeds from borrowings		-	872,749
Net cash flows from financing activities		(6,168,928)	1,201,797
Net increase/ (decrease) in cash and cash equivalents		2,046,030	73,673
Cash and cash equivalents at beginning of period		97,937	24,264
Cash and cash equivalents at end of period	7	2,143,967	97,937

The above consolidated statement of cash flows is to be read in conjunction with the accompanying notes.



# FINANCIAL STATEMENTS FOR THE YEAR ENDED 30 JUNE 2022

## CONSOLIDATED STATEMENT OF CHANGES IN EQUITY

			Accumulated	
	Issued Capital	Reserve	losses	Total equity
	\$	\$	\$	\$
Balance at 1 July 2020	14,602,953	46,583	(17,538,774)	(2,889,238)
Comprehensive loss for the year	-	-	(1,659,785)	(1,659,785)
Total comprehensive loss for the year	-	-	(1,659,785)	(1,659,785)
Transactions with owners in their capacity as owners				
Shares issued	350,048	-	-	350,048
Cost of shares issued	(21,000)	_	-	(21,000)
Balance at 30 June 2021	14,932,001	46,583	(19,198,559)	(4,219,975)
Balance at 1 July 2021 Profit for the year	14,932,001 -	46,583 -	(19,198,559) (2,190,286)	(4,219,975) (2,190,286)
Total comprehensive profit for the year	-	-	(2,190,286)	(2,190,286)
Transactions with owners in their capacity as owners				
Shares issued	12,570,000	(46,583)	-	12,523,417
Cost of shares issued	(680,709)	286,159	-	(394,550)
Tranche 1 performance rights	-	380,000	-	380,000
Options issued	<u>-</u>	949,916	<u>-</u>	949,916
Balance at 30 June 2022	26,821,292	1,616,075	(21,388,845)	7,048,522

The above consolidated statement of changes in equity is to be read in conjunction with the accompanying notes.



FOR THE YEAR ENDED 30 JUNE 2022

## **CONTENTS**

1	Corporate Information	26
2	Statement of Significant Accounting Policies	26
3	Operating Segments	33
4	Expenses	34
5	Income Tax Expense	34
6	Discontinued Operations	36
7	Cash and Cash Equivalents	36
8	Exploration and Evaluation	37
9	Plant and Equipment	37
10	Trade and Other Payables	38
11	Borrowings	38
12	Liabilities Directly Associated with Assets Held for Sale	39
13	Issued Capital	40
14	Reserves	41
15	Dividends	43
16	Financial Instruments	43
17	Key Management Personnel Disclosure	45
18	Remuneration of Auditors	45
19	Asset Acquisition – Black Range Project	46
20	Asset Acquisition – Mitre Hill Project	46
21	Contingent Liabilities	47
22	Commitments	48
23	Related Party Transactions	48
24	Parent Entity Information	50
25	Interests in Subsidiaries	51
26	Events Subsequent to Reporting Date	51
27	Reconciliation of Loss After Income Tax to Net Cash Used in Operations	51
28	Earnings Per Share	52



FOR THE YEAR ENDED 30 JUNE 2022

## CORPORATE INFORMATION

Resource Base Limited ("Resource Base" or the "Company") is a company domiciled in Australia. The address of the Company's registered office is Suite 4.01, Level 4, 105 St Georges Terrace, Perth, Western Australia.

The Company is a for-profit entity and is primarily involved in identifying and investing in mineral exploration assets and conducting exploration activities on those assets.

#### 2. STATEMENT OF SIGNIFICANT ACCOUNTING POLICIES

The principal accounting policies adopted in the preparation of the financial statements are set out below. These policies have been consistently applied to all the years presented, unless otherwise stated.

## Adoption of new and amended accounting standards

The consolidated entity has adopted all of the new, revised or amending Accounting Standards and Interpretations issued by the Australian Accounting Standards Board ('AASB') that are mandatory for the current reporting period, and determined that there was no material impact on its financial statements in the current reporting year.

Australian Accounting Standards and Interpretations that have recently been issued or amended but are not yet mandatory, have not been early adopted by the consolidated entity for the annual reporting period ended 30 June 2022. The consolidated entity has not yet assessed the impact of these new or amended Accounting Standards and Interpretations.

#### New or amended Accounting Standards and Interpretations adopted

The Company has adopted all of the new or amended Accounting Standards and Interpretations issued by the Australian Accounting Standards Board ('AASB') that are mandatory for the current reporting period.

Any new or amended Accounting Standards or Interpretations that are not yet mandatory have not been early adopted.

## 2.2. Basis of preparation

These general purpose financial statements have been prepared in accordance with Australian Accounting Standards and Interpretations issued by the Australian Accounting Standards Board ('AASB') and the Corporations Act 2001, as appropriate for for-profit oriented entities. These financial statements also comply with International Financial Reporting Standards as issued by the International Accounting Standards Board ('IASB').

#### 2.3. Going concern basis

This report has been prepared on the going concern basis, which contemplates the continuity of normal business activity and the realisation of assets and settlement of liabilities in the normal course of business.

The Consolidated Entity incurred a net loss after tax for the year ended 30 June 2022 of \$2,190,286 (2021: \$1,659,785) and experienced net cash outflows from operating activities of \$1,882,640 (2021: \$1,293,865). At 30 June 2022, the cash and cash equivalents balance was \$2,143,967 (2021: \$97,937).

The ability of the Consolidated Entity to continue as a going concern is principally dependent upon the ability of the Company raising capital from equity and debt markets as completed during the year and managing cashflow in line with available funds. These conditions indicate a material uncertainty that may cast significant doubt on whether the Consolidated Entity is able to continue as a going concern.

The Directors have prepared a cash flow forecast, which indicates that the Consolidated Entity will have sufficient cash flows to meet all currently forecasted commitments and working capital requirements for the 12 month period from the date of signing this financial report.

During the year, the Company raised \$6,700,000 (2021: \$350,048) from equity markets. The Company may need to raise further capital in order to fund future exploration programs.



FOR THE YEAR ENDED 30 JUNE 2022

Based on the cash flow forecasts, and other factors referred to above, the directors are satisfied that the going concern basis of preparation is appropriate. In particular, given the Company's history of raising capital to date, the Directors are confident of the Company's ability to raise additional funds as and when they are required, should the need arise.

Should the Consolidated entity not be able to realise its assets and extinguish its liabilities in the normal course of business and at amounts stated in the financial statements. The financial statements do not include any adjustments relating to the recoverability and classification of asset carrying amounts or to the amount and classification of liabilities that might result should the Consolidated Entity be unable to continue as a going concern and meet its debts as and when they fall due.

## 2.4. Critical accounting estimates

The preparation of the financial statements requires the use of certain critical accounting estimates. It also requires management to exercise its judgement in the process of applying the consolidated entity's accounting policies. The areas involving a higher degree of judgement or complexity, or areas where assumptions and estimates are significant to the financial statements, are disclosed in note 2.24.

## 2.5. Parent entity information

In accordance with the Corporations Act 2001, these financial statements present the results of the consolidated entity only. Supplementary information about the parent entity is disclosed in note 24.

### 2.6. Principles of consolidation

The consolidated financial statements incorporate the assets and liabilities of all subsidiaries of Resource Base Limited ('company' or 'parent entity') as at 30 June 2022 and the results of all subsidiaries for the year then ended. Resource Base Limited and its subsidiaries together are referred to in these financial statements as the 'consolidated entity'.

Subsidiaries are all those entities over which the consolidated entity has control. The consolidated entity controls an entity when the consolidated entity is exposed to, or has rights to, variable returns from its involvement with the entity and has the ability to affect those returns through its power to direct the activities of the entity. Subsidiaries are fully consolidated from the date on which control is transferred to the consolidated entity. They are deconsolidated from the date that control ceases.

Intercompany transactions, balances and unrealised gains on transactions between entities in the consolidated entity are eliminated. Unrealised losses are also eliminated unless the transaction provides evidence of the impairment of the asset transferred. Accounting policies of subsidiaries have been changed where necessary to ensure consistency with the policies adopted by the consolidated entity.

The acquisition of subsidiaries is accounted for using the acquisition method of accounting. A change in ownership interest, without the loss of control, is accounted for as an equity transaction, where the difference between the consideration transferred and the book value of the share of the non-controlling interest acquired is recognised directly in equity attributable to the parent.

Where the consolidated entity loses control over a subsidiary, it derecognises the assets including goodwill, liabilities and non-controlling interest in the subsidiary together with any cumulative translation differences recognised in equity. The consolidated entity recognises the fair value of the consideration received and the fair value of any investment retained together with any gain or loss in profit or loss.



FOR THE YEAR ENDED 30 JUNE 2022

## 2.7. Operating segments

Operating segments are presented using the 'management approach', where the information presented is on the same basis as the internal reports provided to the Chief Operating Decision Makers ('CODM'). The CODM is responsible for the allocation of resources to operating segments and assessing their performance.

#### 2.8. Income tax

The income tax expense or benefit for the period is the tax payable on that period's taxable income based on the applicable income tax rate for each jurisdiction, adjusted by the changes in deferred tax assets and liabilities attributable to temporary differences, unused tax losses and the adjustment recognised for prior periods, where applicable.

Deferred tax assets and liabilities are recognised for temporary differences at the tax rates expected to be applied when the assets are recovered or liabilities are settled, based on those tax rates that are enacted or substantively enacted, except for:

- When the deferred income tax asset or liability arises from the initial recognition of goodwill or an asset or liability in a transaction that is not a business combination and that, at the time of the transaction, affects neither the accounting nor taxable profits; or
- When the taxable temporary difference is associated with interests in subsidiaries, associates or joint ventures, and the timing of the reversal can be controlled and it is probable that the temporary difference will not reverse in the foreseeable future.

Deferred tax assets are recognised for deductible temporary differences and unused tax losses only if it is probable that future taxable amounts will be available to utilise those temporary differences and losses.

The carrying amount of recognised and unrecognised deferred tax assets are reviewed at each reporting date. Deferred tax assets recognised are reduced to the extent that it is no longer probable that future taxable profits will be available for the carrying amount to be recovered. Previously unrecognised deferred tax assets are recognised to the extent that it is probable that there are future taxable profits available to recover the asset.

Deferred tax assets and liabilities are offset only where there is a legally enforceable right to offset current tax assets against current tax liabilities and deferred tax assets against deferred tax liabilities; and they relate to the same taxable authority on either the same taxable entity or different taxable entities which intend to settle simultaneously.

#### 2.9. Discontinued operations

A discontinued operation is a component of the consolidated entity that has been disposed of or is classified as held for sale and that represents a separate major line of business or geographical area of operations, is part of a single co-ordinated plan to dispose of such a line of business or area of operations, or is a subsidiary acquired exclusively with a view to resale. The results of discontinued operations are presented separately on the face of the statement of profit or loss and other comprehensive income.

## 2.10. Cash and cash equivalents

Cash and cash equivalents include cash on hand, deposits held at call with financial institutions, other short-term, highly liquid investments with original maturities of three months or less that are readily convertible to known amounts of cash and which are subject to an insignificant risk of changes in value.

## 2.11. Trade and other receivables

Trade receivables are initially recognised at fair value and subsequently measured at amortised cost using the effective interest method, less any allowance for expected credit losses. Trade receivables are generally due for settlement within 30 days.



FOR THE YEAR ENDED 30 JUNE 2022

Collectability of trade receivables is reviewed on an ongoing basis. Debts which are known to be uncollectable are written off by reducing the carrying amount directly. A provision for impairment of trade receivables is raised when there is objective evidence that the consolidated entity will not be able to collect all amounts due according to the original terms of the receivables.

Other receivables are recognised at amortised cost, less any allowance for expected credit losses.

## 2.12. Non-current assets or disposal groups classified as held for sale

Non-current assets and assets of disposal groups are classified as held for sale if their carrying amount will be recovered principally through a sale transaction rather than through continued use. They are measured at the lower of their carrying amount and fair value less costs of disposal. For non-current assets or assets of disposal groups to be classified as held for sale, they must be available for immediate sale in their present condition and their sale must be highly probable.

An impairment loss is recognised for any initial or subsequent write down of the non-current assets and assets of disposal groups to fair value less costs of disposal. A gain is recognised for any subsequent increases in fair value less costs of disposal of a non-current assets and assets of disposal groups, but not in excess of any cumulative impairment loss previously recognised.

Non-current assets are not depreciated or amortised while they are classified as held for sale. Interest and other expenses attributable to the liabilities of assets held for sale continue to be recognised.

Non-current assets classified as held for sale and the assets of disposal groups classified as held for sale are presented separately on the face of the statement of financial position, in current assets. The liabilities of disposal groups classified as held for sale are presented separately on the face of the statement of financial position, in current liabilities.

## 2.13. Plant and equipment

Plant and equipment is stated at historical cost less accumulated depreciation and impairment. Historical cost includes expenditure that is directly attributable to the acquisition of the items.

Depreciation is calculated on a straight-line basis to write off the net cost of each item of plant and equipment (excluding land) over their expected useful lives as follows:

Plant and equipment 5 years
Computer equipment 3-5 years
Vehicles 5 years

The residual values, useful lives and depreciation methods are reviewed, and adjusted if appropriate, at each reporting date.

An item of property, plant and equipment is derecognised upon disposal or when there is no future economic benefit to the consolidated entity. Gains and losses between the carrying amount and the disposal proceeds are taken to profit or loss.

## 2.14. Exploration and evaluation

Expenditure on acquisition, exploration and evaluation relating to an area of interest is carried forward where rights to tenure of the area of interest are current and;

- It is expected that expenditure will be recouped through successful development and exploitation of the area of interest or alternatively by its sale; and/or
- Exploration and evaluation activities are continuing in an area of interest but at balance date have not yet reached a stage which permits a reasonable assessment of the existence or otherwise of economically recoverable reserves.



FOR THE YEAR ENDED 30 JUNE 2022

Where the technical feasibility and commercial viability of extracting a mineral resource have been demonstrated then any capitalised exploration and evaluation expenditure is reclassified as capitalised "mine properties in development". Prior to reclassification, capitalised exploration and evaluation expenditure is assessed for impairment.

Exploration and evaluation assets are reviewed at each reporting date for indicators of impairment and are tested for impairment where such indicators exist. If testing performed indicates that the carrying value might not be recoverable the asset is written down to its recoverable amount. Any such impairment is recognised in profit or loss for the year.

Accumulated costs in relation to an abandoned area are written off to profit or loss in the period in which the decision to abandon the area in made.

An impairment loss is reversed to the extent that the asset's carrying amount does not exceed the recoverable amount, but only to the extent that the increased carrying amount does not exceed the carrying amount that would have been determined had no impairment loss been recognised for the asset in previous years.

## 2.15. Asset acquisitions

Where an acquisition does not meet the definition of a business combination the transaction is accounted for as an asset acquisition. The consideration transferred for the acquisition of an asset comprises the fair values of the assets transferred, the liabilities incurred and the equity interests issued by the Consolidated Entity. The consideration transferred also includes the fair value of any asset or liability resulting from a contingent consideration arrangement. Acquisition-related costs with regards to the acquisition are capitalised. Identifiable assets acquired and liabilities assumed in the acquisition are measured at their fair value at the acquisition date.

## 2.16. Trade and other payables

These amounts represent liabilities for goods and services provided to the consolidated entity prior to the end of the financial year and which are unpaid. Due to their short-term nature they are measured at amortised cost and are not discounted. The amounts are unsecured and are usually paid within 30 days of recognition.

## 2.17. Borrowings

Borrowings are initially recognised at fair value, net of transaction costs incurred. Borrowings are subsequently measured at amortised cost. Any difference between the proceeds (net of transaction costs) and the redemption amount is recognised in profit or loss over the period of the borrowings using the effective interest method.

The component of the convertible notes that exhibits characteristics of a liability is recognised as a liability in the statement of financial position, net of transaction costs.

On the issue of the convertible notes the fair value of the liability component is determined using a market rate for an equivalent non-convertible bond and this amount is carried as a non-current liability on the amortised cost basis until extinguished on conversion or redemption. The increase in the liability due to the passage of time is recognised as a finance cost. The remainder of the proceeds are allocated to the conversion option that is recognised and included in shareholders equity as a convertible note reserve, net of transaction costs. The carrying amount of the conversion option is not remeasured in the subsequent years. The corresponding interest on convertible notes is expensed to profit or loss.

Where the terms of a financial liability are renegotiated and the entity issues equity instruments to a creditor to extinguish all or part of the liability (debt for equity swap), a gain or loss is recognised in profit or loss, which is measured as the difference between the carrying amount of the financial liability and the fair value of the equity instruments issued.

Borrowings are classified as current liabilities unless the Consolidated Entity has an unconditional right to defer settlement of the liability for at least 12 months after the reporting period.



FOR THE YEAR ENDED 30 JUNE 2022

#### 2.18. Provisions

Provisions are recognised when the consolidated entity has a present (legal or constructive) obligation as a result of a past event, it is probable the consolidated entity will be required to settle the obligation, and a reliable estimate can be made of the amount of the obligation. The amount recognised as a provision is the best estimate of the consideration required to settle the present obligation at the reporting date, taking into account the risks and uncertainties surrounding the obligation. If the time value of money is material, provisions are discounted using a current pre-tax rate specific to the liability. The increase in the provision resulting from the passage of time is recognised as a finance cost.

## 2.19. Employee benefits

#### Accumulation Superannuation Funds

Obligations for contributions to accumulation superannuation funds are recognised as an expense in profit or loss when they are due.

#### Short-Term Benefits

Liabilities for wages and salaries, including non-monetary benefits, and annual leave expected to be wholly settled within 12 months of the reporting date are recognised in current liabilities in respect of employees' services up to the reporting date and are measured at the amounts expected to be paid when the liabilities are settled.

#### Long-Term Benefits

Liabilities for long service leave not expected to be settled wholly within 12 months after the end of the period in which the employees render the related service are recognised in the provision for employee benefits and measured as the present value of expected future payments to be made in respect of services provided by employees up to the end of the reporting date

## 2.20. Share based payments

The Consolidated Entity provides benefits to individuals acting as and providing services similar to employees (including Directors) of the Consolidated Entity in the form of share based payment transactions, whereby individuals render services in exchange for shares or rights over shares ("Equity Settled Transactions").

There is currently an Employee Share Option Plan (ESOP) in place, which provides benefits to Directors and individuals providing services similar to those provided by an employee.

The cost of these equity settled transactions with employees is measured by reference to the fair value at the date at which they are granted. The fair value is determined by using the Black Scholes formula, taking into account the terms and conditions upon which the instruments were granted. In valuing equity settled transactions, no account is taken of any performance conditions, other than conditions linked to the price of the shares of Resource Base Limited ("Market Conditions").

The cost of the equity settled transactions is recognised, together with a corresponding increase in equity, over the period in which the performance conditions are fulfilled, ending on the date on which the relevant employees become fully entitled to the award ("Vesting date"). The cumulative expense recognised for equity settled transactions at each reporting date until Vesting Date reflects (i) the extent to which the vesting period has expired and (ii) the number of awards that, in the opinion of the Directors of the Consolidated Entity, will ultimately vest. This opinion is formed based on the best available information at balance date. No adjustment is made for the likelihood of the market performance conditions being met as the effect of these conditions is included in the determination of fair value at grant date. The statement of comprehensive income charge or credit for a period represents the movement in cumulative expense recognised at the beginning and end of the period. No expense is recognised for awards that do not vest, except for awards where vesting is conditional upon a market condition.

Where the terms of an equity settled award are modified, as a minimum an expense is recognised as if the terms had not been modified. In addition, an expense is recognised for any increase in the value of the transaction as a result of the modification, as measured at the date of the modification.



FOR THE YEAR ENDED 30 JUNE 2022

Where an equity settled award is cancelled, it is treated as if it had vested on the date of the cancellation, and any expense not yet recognised for the award is recognised immediately. However, if a new award is substituted for the cancelled award, and designated as a replacement award on the date that it is granted, the cancelled and new award are treated as if they were a modification of the original award, as described in the previous paragraph.

The cost of equity-settled transactions with non-employees is measured by reference to the fair value of goods and services received unless this cannot be measured reliably, in which case the cost is measured by reference to the fair value of the equity instruments granted.

## 2.21. Issued capital

Ordinary shares are classified as equity.

Incremental costs directly attributable to the issue of new shares or options are shown in equity as a deduction, net of tax, from the proceeds.

## 2.22. Earnings per share

#### Basic earnings per share

Basic earnings per share is calculated by dividing the profit or loss attributable to the owners of Resource Base Limited, excluding any costs of servicing equity other than ordinary shares, by the weighted average number of ordinary shares outstanding during the financial year, adjusted for bonus elements in ordinary shares issued during the financial year.

#### Diluted earnings per share

Diluted earnings per share adjusts the figures used in the determination of basic earnings per share to take into account the after income tax effect of interest and other financing costs associated with dilutive potential ordinary shares and the weighted average number of shares assumed to have been issued for no consideration in relation to dilutive potential ordinary shares.

#### 2.23. Goods and services tax ('GST') and other similar taxes

Revenues, expenses and assets are recognised net of the amount of associated GST, unless the GST incurred is not recoverable from the tax authority. In this case it is recognised as part of the cost of the acquisition of the asset or as part of the expense.

Receivables and payables are stated inclusive of the amount of GST receivable or payable. The net amount of GST recoverable from, or payable to, the tax authority is included in other receivables or other payables in the statement of financial position.

Cash flows are presented on a gross basis. The GST components of cash flows arising from investing or financing activities which are recoverable from, or payable to the tax authority, are presented as operating cash flows.

Commitments and contingencies are disclosed net of the amount of GST recoverable from, or payable to, the tax authority.

## 2.24. Critical accounting judgements, estimates and assumptions

The preparation of the financial statements requires management to make judgements, estimates and assumptions that affect the reported amounts in the financial statements. Management continually evaluates its judgements and estimates in relation to assets, liabilities, contingent liabilities, revenue and expenses. Management bases its judgements, estimates and assumptions on historical experience and on other various factors, including expectations of future events, management believes to be reasonable under the circumstances. The resulting accounting judgements and estimates will seldom equal the related actual results. Judgements, estimates and assumptions that have a significant risk of causing a material adjustment to the carrying amounts of assets and liabilities (refer to the respective notes) within the next financial year are discussed below.



FOR THE YEAR ENDED 30 JUNE 2022

#### Note 8 – Exploration and evaluation

The Consolidated Entity's policy for exploration and evaluation is discussed in Note 2.14. The application of this policy requires management to make certain assumptions as to future events and circumstances. Any such estimates and assumptions may change as new information becomes available. If, after having capitalised exploration and evaluation expenditure, management concludes that the capitalised expenditure is unlikely to be recovered by future sale or exploration, then the relevant capitalised amount will be written off through the profit or loss. The carrying amount of exploration and evaluation is disclosed in the note.

#### Note 14 – Share based payments

The Consolidated Entity's policy for share based payments is discussed in Note 2.20 The Consolidated Entity measures the cost of equity-settled transactions with employees by reference to the fair value of the equity instruments at the date at which they are granted. The fair value is determined by an external valuer using a Black Scholes model, using the assumptions detailed in the note 14.

For asset acquisitions settled via share based payment arrangements, the Consolidated Entity measures the cost of the asset at the fair value of the asset acquired, or if this cannot be determined, at the fair value of the equity instruments. During the year the Consolidated Entity acquired the Black Range Project and the Mitre Hill Project via the issue of equity and as such the transaction is a share-based payment arrangement under AASB 2. Given the nature of the assets acquired, the fair value of the assets was unable to be determined and the transaction was recorded at the fair value of the equity instruments granted.

The fair value of the Performance Shares that may be issued under the arrangements of the Black Range Project Acquisition was deemed to be nil as the probability of conditions being met was assessed at 0% on acquisition date.

The fair value of the Tranche 1 Performance Shares that may be issued under the arrangements of the Mitre Hill Project Acquisition was calculated at \$380,000 calculated with reference to the share price at date of settlement of \$0.19 and the probability of conditions being met was assessed at 100% on acquisition date.

The fair value of the Trance 2 Performance Shares that may be issued under the arrangements of the Mitre Hill Project Acquisition was deemed to be nil as the probability of conditions being met was assessed at 0% on acquisition date.

#### Recovery of deferred tax assets

Deferred tax assets are recognised for deductible temporary differences only if the consolidated entity considers it is probable that future taxable amounts will be available to utilise those temporary differences and losses. As at 30 June 2022 deferred tax assets have not been recognised because their realisation is not deemed probable.

#### OPERATING SEGMENTS

#### Identification of reportable operating segments

The consolidated entity is organised into one operating segment, being the exploration of minerals in Australia. This operating segment is based on the internal reports that are reviewed and used by the Board of Directors (who are identified as the Chief Operating Decision Makers ('CODM')) in assessing performance and in determining the allocation of resources.



FOR THE YEAR ENDED 30 JUNE 2022

## 4. EXPENSES

Loss before income tax from continuing operations includes the following specific expenses:

	30 Jun 2022	30 Jun 2021
	\$	\$
Depreciation - Plant and equipment	6,718	203
	6,718	203
Finance costs		
Interest on amount payable on land acquisition	6,191	4,253
Interest on amounts payable to former directors	-	12,635
Interest and facility fees payable on loan from major shareholder	-	284,193
Premium Funding Costs	3,142	1,789
	9,333	36,670
Employee benefits expense		
Employee benefits expense	644,435	271,285
	644,435	271,285
5. INCOME TAX EXPENSE		
	30 Jun 2022	30 Jun 2021
	\$	\$
Numerical reconciliation of income tax benefit and tax at		
the statutory rate Profit / (loss) before income tax expense from continuing		
operations	(2,190,286)	(1,203,675)
Profit / (loss) before income tax expense from discontinued		(450.440)
operations	- (2.400.205)	(456,110)
	(2,190,286)	(1,659,785)



FOR THE YEAR ENDED 30 JUNE 2022

	30 Jun 2022	30 Jun 2021
	\$	\$
Tax at the statutory tax rate of 25% (2021: 30%)	(547,571)	(497,935)
Tax effect amounts which are not deductible/(taxable) in calculating taxable income:		
Non-deductible expenditure	167,126	-
Section 40-880 deduction	(35,086)	-
Current year tax losses not recognised	468,762	512,776
Current year temporary differences not recognised	(53,231)	(14,840)
	-	-
Tax losses not recognised Unused tax losses for which no deferred tax asset has been		
recognised	16,067,953	13,562,433
Potential tax benefit @ 25% (2021: 30%)	4,016,988	4,068,730

The above potential tax benefit for tax losses has not been recognised in the statement of financial position. These tax losses can only be utilised in the future if the continuity of ownership test is passed, or failing that, the same business test is passed.

The taxation benefits of tax losses and temporary differences not brought to account will only be obtained if:

- i. the consolidated entity derives future assessable income of a nature and of an amount sufficient to enable the benefit from the deductions for the losses to be realised;
- ii. the consolidated entity continues to comply with the conditions for deductibility imposed by law; and
- iii. no change in tax legislation adversely affects the consolidated entity in realising the benefits from deducting the losses.



FOR THE YEAR ENDED 30 JUNE 2022

## 6. DISCONTINUED OPERATIONS

Comprise the Broula King Asset which was sold on 18 December 2020 and was previously recognised as held for sale.

	30 Jun 2022	30 Jun 2021
	\$	\$
Administration expenses	-	(6,253)
Corporate expenses	-	(251,258)
Care and maintenance expenses	-	(32,999)
Loss on sale of subsidiary	-	(165,600)
Movement in rehabilitation provision	-	-
Total expenses	-	(456,110)
Loss before income tax expense	-	(456,110)
Income tax expense	-	-
Loss after income tax expense from discontinued operations	-	(585,202)

On 18 August 2020 the Company entered into a Binding term Sheet with Sunshine Reclamation Pty Ltd ("Sunshine") regarding the sale of the 100% owned subsidiary Broula King Joint Venture Pty Ltd (BKJV).

On 18 October Sunshine executed the option to acquire BKJV. Subject to this date the NSW government regulator indicated to the Company that BKJV was in breach of its environment obligations regard the BKJV site that significant penalties were being considered. Furthermore the regulators indicated and internal works by the Company indicated that there was likely to be a significant increase in the Environmental Bond over the BKJV ML 1617 which had a significant effect on the value of BKJV

As a result the Company and Sunshine renegotiated the terms of the sale of BKJV. On 18 December 2020 the Company transferred the one share it owned in BKJV to Sunshine for a total sale price in the amount of \$100,000 which reflected a net loss of \$165,600 in excess of expenses written off in the financial year of \$290,510. The Company had in previous periods made provisions for the amount recoverable on sale of BKJV.

As at 18 December 2020 Sunshine assumed all responsibility for any and all present or future environmental liabilities of BKJV.

## CASH AND CASH EQUIVALENTS

	30 Jun 2022 \$	30 Jun 2021 \$
Current		
Cash at bank	2,112,139	97,937
Cash on deposit	31,828	-
	2,143,967	97,937



FOR THE YEAR ENDED 30 JUNE 2022

# 8. EXPLORATION AND EVALUATION

	30 Jun 2022	30 Jun 2021
	\$	\$
Black Range Project		
Acquisition cost 20	1,638,000	-
Exploration and evaluation phases - at cost	1,041,781	<u>-</u>
Net carrying amount Black Range Project	2,679,781	-
Mitre Hill Project		
Acquisition cost 22	1,707,114	-
Exploration and evaluation phases - at cost	427,331	-
Net carrying amount Mitre Hill Project	2,134,445	-
Total Exploration and Evaluation	4,814,226	-

# 9. PLANT AND EQUIPMENT

	IT	Vehicles	Equipment	Total
	\$	\$	\$	\$
At 1 July 2020	203	-	-	203
Depreciation	(203)	-		(203)
At 30 June 2021	-	-	-	-
Cost	4,726	-	-	4,726
Accumulated Depreciation	(4,726)	-	-	(4,726)
At 30 June 2021	-	-	-	-
At 1 July 2021	-	-	-	-
Additions	20,516	136,301	227,088	383,905
Depreciation	(6,718)	-	-	(6,718)
At 30 June 2022	13,798	136,301	227,088	377,187
Cost	20,516	136,301	227,088	383,905
Accumulated Depreciation	(6,718)	-	-	(6,718)
At 30 June 2022	13,798	136,301	227,088	377,187



FOR THE YEAR ENDED 30 JUNE 2022

#### 10. TRADE AND OTHER PAYABLES

	30 Jun 2022	30 Jun 2021
	\$	\$
Trade payables	166,771	661,941
Payable to directors	-	220,814
Provision	-	12,500
Other payables and accruals	51,240	15,438
Total trade and other payables	218,011	910,693

Refer to note 16 for further information on financial instruments.

#### 11. BORROWINGS

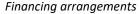
	Convertible notes payable	Unsecured Ioan from major shareholder	Unsecured loans from former Directors and officers	Equipment funding	Total
	p a / a a a				
Opening balance 1 July	164,948	2,532,076	731,914	-	3,428,938
New Funding	-	-	-	56,874	-
Repayments	-	-	(136,521)	-	(136,521)
Non-cash settlement	(164,948)	(2,532,076)	(595,393)	-	(3,292,417)
Closing balance	-	-	-	56,874	56,874
Current	-	-	-	9,759	9,759
Non- current	-	-	-	47,115	47,115
Total Borrowings	-	-	-	56,874	56,874

On 17 February 2021, the group entered into ta debt for equity conversion agreement whereby it was agreed that all debts owed would be settled via the IPO process, completed on 8 July 2021, for equity. ASIPAC were also issued 1,685,640 Options, refer Note 14, as part of the IPO process.

The Unsecured loans from former Directors and officers were extinguished and converted to equity as part of the IPO process completed by the Company on 8 July 2021.



FOR THE YEAR ENDED 30 JUNE 2022



Unrestricted access was available at the reporting date to the following lines of credit:

	30 June 2022	30 Jun 2021
	\$	\$
Shareholder loan		
Total facility	-	2,532,076
Used at the reporting date	-	(2,532,076)
Available at the reporting date	-	-

# 12. LIABILITIES DIRECTLY ASSOCIATED WITH ASSETS CLASSIFIED AS HELD FOR SALE

As disclosed in Note 2, liabilities relating to the consolidated entities Broula King project were in the 2020 Financial Year classified as directly associated with assets classified as held for sale

	30 Jun 2022	30 Jun 2021
	\$	\$
Rehabilitation		<u>-</u>
	-	-

#### Rehabilitation

The Company sold the BKJV subsidiary on 18 December 2020. As a result the Company no longer has any responsibility for the rehabilitation at the BKJV mine site. The provision represented the value of estimated costs of the remediation work that will be required to comply with the environmental and legal obligations. At the BKJV mine site. The mine site was under care and maintenance for a number of years prior to its sale.

#### Movements in provisions

Movements in each class of provision during the current financial year, other than employee benefits, are set out below:

	30 Jun 2022	30 Jun 2021
	\$	\$
Rehabilitation		
Balance at the beginning of the year	-	572,000
Increase in expected rehabilitation costs	-	-
Decrease as a result of the sale of BKJV	-	(572,000)
Closing balance	-	-



FOR THE YEAR ENDED 30 JUNE 2022

#### 13. ISSUED CAPITAL

	30 Jun 2022	30 Jun 2021	30 Jun 2022	30 Jun 2021
	No. shares	No shares	\$	\$
Share capital				
Opening	5,936,614	27,491,373	14,932,001	14,602,953
Consolidation of shares	-	(24,054,759)	-	-
Share issue for cash	-	2,500,000	-	350,048
Shares issued under the public offer Shares issued as consideration for the	27,500,000	-	5,500,000	-
acquisition of Black Range Project	7,600,000	-	1,520,000	-
Shares issued to the facilitator Shares issued to lenders in satisfaction of	590,000	-	118,000	-
existing debts	1,964,538	-	3,339,000	-
Placement 1 October 2021 Shares issued as consideration for the	6,000,000	-	1,200,000	-
acquisition of Mitre Hill Pty Ltd	4,700,000	-	893,000	-
Share issue costs	-	<u>-</u>	(680,709)	(21,000)
Ordinary shares fully paid	54,291,152	5,936,614	26,821,292	14,932,001

#### Ordinary shares

Ordinary shares entitle the holder to participate in dividends and the proceeds on the winding up of the company in proportion to the number of, and amounts paid on the shares held. The fully paid ordinary shares have no par value and the company does not have a limited amount of authorised capital.

On a show of hands every member present at a meeting in person or by proxy shall have one vote and upon a poll each share shall have one vote.

#### Capital risk management

The consolidated entity's objectives when managing capital are to safeguard its ability to continue as a going concern, so that it can provide returns for shareholders and benefits for other stakeholders and to maintain an optimum capital structure to reduce the cost of capital.

In order to maintain or adjust the capital structure, the consolidated entity may issue new shares in order to meets its financing requirements.

The consolidated entity is subject to certain financing arrangements and meeting these are given priority in all capital risk management decisions. There have been no events of default on the financing arrangements during the financial year.

The capital risk management policy remains unchanged from the 30 June 2021 Annual Report.

Capital is regarded as total equity, as recognised in the statement of financial position, plus net debt. Net debt is calculated as total borrowings less cash and cash equivalents.



FOR THE YEAR ENDED 30 JUNE 2022

### 14. RESERVES

	30 Jun 2022	30 Jun 2021
	\$	\$
Convertible note reserve	-	46,583
Performance right reserve	380,000	
Options reserve	1,236,075	-
	1,616,075	46,583

#### Convertible note reserve

The reserve is used to recognise the value of the equity portion of convertible notes.

#### Performance rights reserve

This reserve is used to recognised the increase in equity, over the period in which the performance conditions are fulfilled.

		30 Jun 2022	30 Jun 2022
		Number	\$
Performance rights on issue at 1 July		-	-
Rights issued as consideration Mitre Hill Pty Ltd	21	2,000,000	380,000
		2,000,000	380,000

#### Options

This reserve is used to recognised the increase in equity, of

		30 Jun 2022	30 Jun 2022
	Note	Number	\$
Options on issue at 1 July 2021		-	-
Options issued during the period			
Share based payments a)		8,000,000	949,916
Share issue costs b)		2,500,000	286,159
Non-cash settlement of borrowings c)		1,685,640	-
Placement options d)		3,000,000	
		15,185,640	1,236,075



FOR THE YEAR ENDED 30 JUNE 2022

·	Directors and	Corporate	Lead	
	Co Sec <sup>a)</sup>	Advisory <sup>a)</sup>	Manager <sup>b)</sup>	IR Consultant <sup>b)</sup>
Fair value per option \$	0.1478	0.0547	0.1145	0.1145
Number of options	5,500,000	2,500,000	2,000,000	500,000
Exercise price	\$0.20	\$0.25	\$0.25	\$0.25
Grant date	11 Feb 21	23 Dec 21	1 Apr 21	1Apr 21
Expiry date	5 Jul 26	23 Dec 24	5 Jul 24	5 Jul 24
Vested	100%	100%	100%	100%
Expected volatility	100.0%	54.7%	100.0%	100.0%
Option life	5 years	3 years	3 years	3 years
Expected dividend yield	Nil	Nil	Nil	Nil
Risk free rate	0.41%	0.93%	0.41%	0.41%
Underlying share price at grant date	\$0.20	\$0.19	\$0.20	\$0.20

#### a) Share based payments

5,500,000 Options were issued to the Directors and Company Secretary pursuant to the IPO. The Options are exercisable at \$0.20 per Option on or before the date that is 5 years from the date of issue.

2,500,000 Options, exercisable at \$0.25 on or before the date that is 3 years from their date of issue, were issued to Candour Advisory Pty Ltd in part consideration for corporate advisory services to be provided to the Company over a 12 month period.

#### b) Share issue costs

2,000,000 Options were issued to the Lead Manager pursuant to the IPO. The Options are exercisable at \$0.25 per Option on or before the date that is 3 years from the date of issue.

500,000 Options were issued to the IR Consultant pursuant to the IPO, refer section 5.6 of the Prospectus dated 7 May 2021. The Options are exercisable at \$0.25 per Option on or before the date that is 3 years from the date of issue.

#### c) Non-cash settlement of borrowings

1,685,640 options were issued to lender in satisfaction of debt owed. The Options are exercisable at \$0.20 per Option on or before the date that is 5 years from the date of Issue.

#### d) Placement options

Pursuant to the Short form Prospect dated 1 October 2021, the Company raised \$1.2 million through a placement of six (6) million Shares at an issue price of \$0.20 per Share, together with one free attaching option for every two shares applied for and issued under the Placement. The Options are exercisable at \$0.25 per Option on or before the date that is 3 years from the date of issue. The placement was approved by shareholders on 16 December 2021.



FOR THE YEAR ENDED 30 JUNE 2022

The number and weighted average exercise prices of share options are as follows:

			Weighted	
	Weighted		average	
	average	Number of	exercise	Number of
	exercise price	Options	price	Options
	30 June	2022	30 Jun	e 2021
Outstanding at 1 July	-	-		
Granted during the year	\$0.226	15,185,640		-
Outstanding at 30 June	\$0.226	15,185,640		-
Exercisable at 30 June	\$0.226	15,185,640		

The options outstanding at 30 June 2022 have an exercise price of between \$0.20 and \$0.25 and a weighted average remaining contractual life of approximately 4 years.

#### 15. DIVIDENDS

There were no dividends paid, recommended or declared during the current or previous financial year.

#### 16. FINANCIAL INSTRUMENTS

#### Financial risk management objectives

The consolidated entity's activities can expose it to a variety of financial risks: market risk (including foreign currency risk, price risk and interest rate risk), credit risk and liquidity risk. The consolidated entity's overall risk management program focuses on the unpredictability of financial markets and seeks to minimise potential adverse effects on the financial performance of the consolidated entity. The consolidated entity uses different methods to measure different types of risk to which it is exposed. These methods include sensitivity analysis in the case of interest rate, foreign exchange and other price risks, ageing analysis for credit risk and beta analysis in respect of investment portfolios to determine market risk.

Risk management is carried out by the Board of Directors ('the Board'), which identifies, evaluates and hedges financial risks within the consolidated entity's operating units where considered appropriate.

#### Market risk

Foreign currency risk

The consolidated entity is not subject to significant levels of foreign exchange risk in relation to its financial instruments.

#### Price risk

The consolidated entity is not subject to significant levels of price risk in relation to its financial instruments.

#### Interest rate risk

The consolidated entity is not subject to significant levels of interest rate in relation to its financial instruments.

#### Credit risk

Credit risk refers to the risk that a counterparty will default on its contractual obligations resulting in financial loss to the consolidated entity. The consolidated entity has a strict code of credit, including obtaining agency credit information, confirming references and setting appropriate credit limits. The consolidated entity obtains guarantees where appropriate to mitigate credit risk. The maximum exposure to credit risk at the reporting date to recognised financial assets is \$2,171,931, (2021: \$119,656). Of this, \$2,143,967 (2021: \$97,937) is held in bank deposits and are held at financial institutions with a minimum AA credit rating. The consolidated entity does not hold any collateral.



FOR THE YEAR ENDED 30 JUNE 2022

#### Liquidity risk

Vigilant liquidity risk management requires the consolidated entity to maintain sufficient liquid assets (mainly cash and cash equivalents) and available borrowing facilities to be able to pay debts as and when they become due and payable.

The consolidated entity manages liquidity risk by maintaining adequate cash reserves and available borrowing facilities by continuously monitoring actual and forecast cash flows and matching the maturity profiles of financial assets and liabilities.

#### Remaining contractual maturities

The following tables detail the consolidated entity's remaining contractual maturity for its financial instrument liabilities. The tables have been drawn up based on the undiscounted cash flows of financial liabilities based on the

earliest date on which the financial liabilities are required to be paid. The tables include both interest and principal cash flows disclosed as remaining contractual maturities and therefore these totals may differ from their carrying amount in the statement of financial position.

	Weighted average interest rate	1 year or less	Between 1 and 2 years	Between 2 and 5 years	Remaining contractual maturities
2022	%	\$	\$	\$	\$
Non-derivatives					
Non-interest bearing					
Trade payables	-	166,771	-	-	166,771
Other payables	-	51,240	-	-	51,240
Interest-bearing - fixed rate					
Equipment funding	8.07%	14,150	14,150	25,941	68,391
Total non-derivatives		232,161	14,150	25,941	286,402
	Weighted average interest rate	1 year or less	Between 1 and 2 years	Between 2 and 5 years	Remaining contractual maturities
2021	%	, \$	, \$	, \$	\$
Non-derivatives					
Non-interest bearing					
Trade payables	-	661,942	-	-	661,942
Other payables	-	27,938	-	-	27,938
Payable to directors	-	220,814	-	-	220,814
Payable to former Directors	-	521,326	-	-	521,326
Interest-bearing - fixed rate Unsecured loan from major shareholder	12.00%	2 522 076			2 522 076
	12.00%	2,532,076	-	-	2,532,076
Convertible notes payable	8.00%	164,948	-	-	164,948
Payable to former directors	12.00%	210,588	-	-	210,588
Total non-derivatives		4,339,631	-	-	4,339,631



FOR THE YEAR ENDED 30 JUNE 2022

The cash flows in the maturity analysis above are not expected to occur significantly earlier than contractually disclosed above.

#### Fair value of financial instruments

Unless otherwise stated, the carrying amounts of financial instruments reflect their fair value.

#### 17. KEY MANAGEMENT PERSONNEL DISCLOSURES

#### **Directors**

The following persons were directors of Resource Base Limited during the financial year:

Shannon Green (appointed 1 June 2020, resigned 13 September 2022)
Jamie Myers (appointed 1 June 2020)
Paul Hissey (appointed 12 July 2021)
John Lewis (appointed 26 October 2020)

#### Compensation

The aggregate compensation made to directors and other members of key management personnel of the consolidated entity is set out below:

	30 Jun 2022	30 Jun 2021
	\$	\$
Short-term employee benefits	701,202	249,118
Bonus	300,000	-
Superannuation	42,867	22,167
Share based payments	665,226	-
	1,709,295	271,285

#### 18. REMUNERATION OF AUDITORS

During the financial year the following fees were paid or payable for services provided by the auditor to the company:

	30 Jun 2022	30 Jun 2021
	\$	\$
Audit services - RSM Australia Partners		
Audit or review of the financial statements	-	1,962
Audit services – Elderton		
Audit or review of the financial statements	4,180	20,200
Investigating Accountants Report	-	12,000
Audit services – BDO Audit (WA) Pty Ltd		
Audit or review of the financial statements	27,504	-
Non audit services	-	20,200
	30,684	34,162



FOR THE YEAR ENDED 30 JUNE 2022

#### 19. ASSET ACQUISITION – BLACK RANGE PROJECT

On 2 July 2021, the Company finalised the Acquisition Agreement.

The Company acquired 100% interest in the Black Range Project comprising EL4590. This is accounted for as an acquisition of an asset as management believes that this does not meet the definition of business acquisition as per AASB3.

The fair value of the consideration settled in equity, being 7,600,000 ordinary shares, was measured based on the share price of the company at acquisition date. The presumption that the fair value of the asset acquired can be reliably measured has been rebutted given the speculative nature of the asset being in early exploration phase.

The fair value of the contingent consideration to be settled in equity is measured using a probability of 0% likelihood of achieving the contingent event based on share price of the company at acquisition date. Refer note 21 for terms of contingent consideration.

The fair value of the purchase consideration has been allocated to the acquired asset as at the acquisition date as per the table below:

		2 Jul 2021
	Note	\$
Consideration:		
Consideration shares		1,520,000
Transaction costs		118,000
Contingent consideration	21	-
Exploration and evaluation acquired	3	1,638,000

#### 20. ASSET ACQUISITION – MITRE HILL PROJECT

On 23 December 2021, the Company finalised the Acquisition of Mitre Hill Pty Ltd.

The Company acquired 100% interest in the Mitre Hill Project comprising one granted tenement EL7646 in Victoria, one Exploration Licence Application in South Australia (ELA 2021/00059) and three Exploration Licence Applications in Victoria (EL7641, EL7647, and EL7640) (together the Mitre Hill Project).

This is accounted for as an acquisition of an asset as management believes that this does not meet the definition of business acquisition as per AASB3.

The fair value of the consideration settled in equity, being 4,700,000 ordinary shares, was measured based on the share price of the company at acquisition date. The presumption that the fair value of the asset acquired can be reliably measured has been rebutted given the speculative nature of the asset being in early exploration phase.

The fair value of the Tranche 1 Performance Shares that may be issued under the arrangements of the Mitre Hill Project Acquisition was calculated at \$380,000 calculated with reference to the share price at date of settlement of \$0.19 and the probability of conditions being met was assessed at 100% on acquisition date.

The fair value of the Tranche 2 Performance Shares that may be issued under the arrangements of the Mitre Hill Project Acquisition was deemed to be nil as the probability of conditions being met was assessed at 0% on acquisition date. Refer note 21 for the terms of the performance shares. Refer note 21 for terms of contingent consideration.



FOR THE YEAR ENDED 30 JUNE 2022

The fair value of the purchase consideration has been allocated to the acquired asset as at the acquisition date as per the table below:

		23 Dec 2021
	Note	\$
Consideration:		
Consideration shares		893,000
Tranche 1 performance rights	21	380,000
Transaction costs <sup>a)</sup>		434,114
Contingent consideration	21	<u>-</u>
Exploration and evaluation acquired	3	1,707,114

a) The Consolidated Entity incurred acquisition-related costs of \$434,114 relating to stamp duty, advisory, consulting, and legal fees which are included in the asset acquisition transaction costs.

#### 21. CONTINGENT LIABILITIES AND CONTINGENT ASSETS

### Contingent Consideration – Black Range Project

Pursuant to the Black Range Project Acquisition Agreement, as set out in section 9.2.1 of the Prospectus dated 7 May 2021, on completion of the Acquisition the Company issued 8,500,000 Performance Shares to the Vendors pro rata, each to convert into one (1) Share upon the satisfaction of the following milestones:

- a) (Class A Performance Shares): 2,500,000 Performance Shares will each convert upon the Company announcing an Inferred Mineral Resource (as defined in the JORC Code 2012 Edition) of:
  - (i) A minimum of 100,000 ounces of gold at a minimum grade of no less than 1g/t; or
  - (ii) A minimum of a combined 100,000 tonnes of copper and zinc each at a minimum grade of 1%; within 5 years of the Settlement Date: and
- b) (Class B Performance Shares): 6,000,000 Performance Shares will each convert upon the Company delivering a definitive feasibility study within 5 years of settlement relating to the Tenement area which indicates a Project net present value of greater than \$250,000,000.

Management have assessed these performance shares as future obligations whose existence will be confirmed by uncertain future events that are not wholly within the control of the entity.

#### Contingent Consideration – Mitre Hill Project

Pursuant to the Mitre Hill Pty Ltd Acquisition Agreement, as set out in section 4.2.2 of the Short form Prospectus dated 1 October 2021, on completion the of the Acquisition the Company issued on 23 December 2021, 4,000,000 Performance Shares to the Vendors pro rata, each to convert into one (1) Share upon the satisfaction of the following milestones:

- a) (Tranche 1): 2,000,000 Performance Rights shall vest upon the Purchaser achieving, at ten (10) contiguous drill holes at least 50 metres apart on the ELs, intercept grades of a minimum of 600ppm total rare earth oxides (TREO) over at least one (1) metre, within fifteen (15) months of the Drop-Dead Date: and
- b) (Tranche 2): 2,000,000 Performance Rights shall vest upon the announcement by the Purchaser of a of a JORC compliant Inferred Mineral Resource (as defined in the JORC Code 2012 Edition) on the Els of 30 million tonnes or greater, grading a minimum of 700ppm TREO or greater, within two (2) years from the Drop-Dead Date.



FOR THE YEAR ENDED 30 JUNE 2022

Pursuant to the Mitre Hill Pty Ltd Acquisition Agreement the Company agreed pay to the Vendors a royalty of 1% of the net smelter return on all minerals (on a pro-rata basis), mineral products and concentrates, produced and sold from the ELs (or any tenement(s) which may be granted in lieu of or relate to the same ground as the ELs);

Post year end the Company announced the vesting of the Tranche 1 performance rights, the rights have been valued as and included as consideration in the accounts at 30 June 2022.

The Tranche 2 performance rights have been assessed by management as future obligations whose existence will be confirmed by uncertain future events that are not wholly within the control of the entity.

There are no contingent assets at the reporting date.

#### 22. COMMITMENTS

	30 Jun 2022	30 Jun 2021
	\$	\$
Exploration expenditure – Black Range Project		
Within 1 year	1,450,000	-
One year or later but no later than 5 years	308,000	
	1,758,000	-
Exploration expenditure – Mitre Hill Project		
Within 1 year	199,050	-
One year or later but no later than 5 years	839,140	-
	1,038,190	-
Exploration expenditure – Total		
Within 1 year	1,649,050	-
One year or later but no later than 5 years	1,147,140	-
	2,796,190	

In order to maintain current rights of tenure to the exploration lease the Company was required to meet minimum expenditure requirements of the State Mines Departments. These obligations are not recorded in the financial statements.

#### 23. RELATED PARTY TRANSACTIONS

Parent entity

Resource Base Limited is the parent entity.

**Subsidiaries** 

Interests in subsidiaries are set out in note 25.



FOR THE YEAR ENDED 30 JUNE 2022

#### Key management personnel

Disclosures relating to key management personnel are set out in note 17 and the remuneration report included in the directors' report.

#### Transactions with related parties

The following transactions occurred with related parties:

	30 Jun 2022	30 Jun 2021
	\$	\$
Payment for other expenses:		
Finance expenses accrued on loan payable to Asipac Group		
Pty Ltd (a major shareholder)	-	48,916
	-	48,916

#### Receivable from and payable to related parties

The following balances are outstanding at the reporting date in relation to transactions with related parties:

	30 Jun 2022	30 Jun 2021
	\$	\$
Current payables:		
Accrued director's fees	-	220,813
Accrued Superannuation	-	15,438
	-	236,251

No interest is payable by the consolidated entity in respect of these balances.

#### Loans to/from related parties

The following balances are outstanding at the reporting date in relation to loans with related parties:

	30 Jun 2022	30 Jun 2021
	\$	\$
Current borrowings:		
Unsecured loan to Asipac Group Pty Ltd (a major shareholder) a)	-	2,532,076
Convertible note payable to Asipac Group Pty Ltd b)	-	164,948
	-	2,697,024

#### Terms and conditions

- a) The unsecured loan to Asipac Group Pty Ltd accrued interest at 12.00 % per annum payable semi-annually in arrears. Interest was payable on the due date in cash or could be capitalised on to the debt balance.
- b) The convertible note payable accrued interest at 8.00%per annum payable semi-annually in arrears.

Both the Convertible Note and the Unsecured loan were extinguished and converted to shares as part of the IPO process in on 8 July 2021. ASIPAC were also issued 1,685,640 Options, refer Note 14, as part of the IPO process. Refer Note 11 Borrowings for details of settlement.



FOR THE YEAR ENDED 30 JUNE 2022

#### 24. PARENT ENTITY INFORMATION

Set out below is the supplementary information about the parent entity.

#### Statement of profit or loss and other comprehensive income

	30 Jun 2022	30 Jun 2021	
	\$	\$	
Statement of profit or loss and other comprehensive income			
Loss after income tax	(2,189,991)	(4,182,390)	
Total comprehensive Loss	(2,189,991)	(4,182,390)	
Statement of financial position			
Total current assets	2,171,931	119,656	
Total assets	7,373,639	119,656	
Total current liabilities	277,708	3,595,603	
Total liabilities	324,822	4,327,517	
Net (liabilities) / assets	7,048,817	(4,207,861)	
Equity			
Issued capital	26,821,292	14,932,001	
Convertible note reserve	-	46,583	
Performance rights reserve	380,000		
Option reserve	1,236,075		
Accumulated losses	(21,388,550)	(19,186,445)	
	7,048,817	(4,207,861)	

Guarantees entered into by the parent entity in relation to the debts of its subsidiaries

The parent entity had no guarantees in relation to the debts of its subsidiaries as at 30 June 2022 and 30 June 2021.

#### Contingent liabilities

The parent entity had no contingent liabilities as at 30 June 2022 and 30 June 2021, other than those disclosed in note 21.

#### Capital commitments - Property, plant and equipment

The parent entity had no capital commitments for property, plant and equipment at as 30 June 2022 and 30 June 2021.

#### Significant accounting policies

The accounting policies of the parent entity are consistent with those of the consolidated entity, as disclosed in note 2, except for, Investments in subsidiaries are accounted for at cost, less any impairment, in the parent entity.



FOR THE YEAR ENDED 30 JUNE 2022

#### 25. INTERESTS IN SUBSIDIARIES

The consolidated financial statements incorporate the assets, liabilities and results of the following subsidiary in accordance with the accounting policy described in note 1:

Name	Principal place of business / Country of incorporation	30 Jun 2022 %	30 Jun 2021 %
Mitre Hill Pty Ltd	Australia	100	-

### 26. EVENTS SUBSEQUENT TO REPORTING DATE

On 23 August 2022, the Company advised that, 2,000,000 Tranche 1 Performance Rights forming part consideration for the acquisition of 100% interest in Mitre Hill Pty Ltd vested and can be exercised by the relevant holder. The expiry date for the Performance Rights is 22 September 2025.

On 13 September 2022, the Company announced the resignation of Executive Chairman and CEO Mr Shannon Green effective immediately. Mr Jamie Myers was appointed as Non-Executive Chairman and Ms Ailsa Osborne, the Company's CFO and Company Secretary stepped onto the Board.

There have been no other transactions or events of a material and unusual nature likely, in the opinion of the Directors of the Company, to significantly affect the operations of the Company, the results of those operations, or the state of affairs of the Company in future financial years.

# 27. RECONCILIATION OF LOSS AFTER INCOME TAX TO NET CASH USED IN OPERATIONS

01 210 110110		
	30 Jun 2022	30 Jun 2021
	\$	\$
Profit / (loss) after income tax expense for the year	(2,190,286)	(1,659,785)
Adjustments for:		
Depreciation and amortisation	6,718	203
Share based payments expense	949,915	-
Accrued interest expense	-	36,670
Change in operating assets and liabilities:		
Decrease/(increase) in trade and other receivables	(21,719)	50,061
Decrease/(increase) in other operating assets	27,964	3,204
Increase/(decrease) in trade and other payables	(680,181)	247,844
Increase in other provisions	37,437	27,938
Net cash used in operating activities	(1,882,642)	(1,293,865)



FOR THE YEAR ENDED 30 JUNE 2022

# 28. EARNINGS PER SHARE

	30 Jun 2022	30 Jun 2021
	Number	Number
Weighted average number of ordinary shares used in calculating basic earnings per share		
Basic	50,228,960	23,820,153
Diluted	50,228,960	23,820,153
	\$	\$
Earnings per share for loss from continuing operations Loss after income tax attributable to the owners of Resource Base Limited	(2,190,286)	(1,203,675)
	Cents	cents
Basic loss per share	(4.36)	(5.05)
Diluted loss per share	(4.36)	(5.05)
	\$	\$
Earnings per share for loss from discontinued operations Loss after income tax attributable to the owners of Resource Base Limited	-	(456,110)
	Cents	cents
Basic loss per share	-	(1.91)
Diluted loss per share	-	(1.91)
	\$	\$
Earnings per share for loss Loss after income tax attributable to the owners of Resource Base Limited	(2,190,286)	(1,659,785)
	cents	cents
Basic loss per share	(4.36)	(6.97)
Diluted loss per share	(4.36)	(6.97)



### **DIRECTORS' DECLARATION** FOR THE YEAR ENDED 30 JUNE 2022

In accordance with a resolution of the Directors of Resource Base Limited, I state that:

- (1) In the opinion of the Directors:
  - (a) the financial statements and notes set out on pages 21 to 52 and the Directors' Report are in accordance with the Corporations Act 2001, including:
    - (i) giving a true and fair view of the Company's financial position as at 30 June 2022 and of its performance for the year ended on that date; and
    - (ii) complying with Australian Accounting Standards and the Corporations Regulations 2001; and
  - (b) there are reasonable grounds to believe that the Company will be able to pay its debts as and when they become due and payable.
- (2) The Directors draw attention to Note 2.2 to the financial statements, which includes a statement of compliance with International Financial Reporting Standards.
- (3) The Directors have been given the declarations by the chief executive officer and chief financial officer for the year ended 30 June 2022 required by section 295A of the Corporations Act 2001.

This declaration is made in accordance with a resolution of the Board of Directors.

James Myers | Non-Executive Chairman

21 September 2022



Tel: +61 8 6382 4600 Fax: +61 8 6382 4601 www.bdo.com.au Level 9, Mia Yellagonga Tower 2 5 Spring Street Perth WA 6000 PO Box 700 West Perth WA 6872 Australia

#### INDEPENDENT AUDITOR'S REPORT

To the members of Resource Base Limited

#### Report on the Audit of the Financial Report

#### Opinion

We have audited the financial report of Resource Base Limited (the Company) and its subsidiary (the Group), which comprises the consolidated statement of financial position as at 30 June 2022, the consolidated statement of profit or loss and other comprehensive income, the consolidated statement of changes in equity and the consolidated statement of cash flows for the year then ended, and notes to the financial report, including a summary of significant accounting policies, and the directors' declaration.

In our opinion the accompanying financial report of Resource Base Limited, is in accordance with the *Corporations Act 2001*, including:

- (i) Giving a true and fair view of the Group's financial position as at 30 June 2022 and of its financial performance for the year ended on that date; and
- (ii) Complying with Australian Accounting Standards and the Corporations Regulations 2001.

#### Basis for opinion

We conducted our audit in accordance with Australian Auditing Standards. Our responsibilities under those standards are further described in the *Auditor's responsibilities for the audit of the Financial Report* section of our report. We are independent of the Company in accordance with the *Corporations Act 2001* and the ethical requirements of the Accounting Professional and Ethical Standards Board's APES 110 *Code of Ethics for Professional Accountants (including Independence Standards)* (the Code) that are relevant to our audit of the financial report in Australia. We have also fulfilled our other ethical responsibilities in accordance with the Code.

We confirm that the independence declaration required by the *Corporations Act 2001*, which has been given to the directors of the Company, would be in the same terms if given to the directors as at the time of this auditor's report.

We believe that the audit evidence we have obtained is sufficient and appropriate to provide a basis for our opinion.



### Material uncertainty related to going concern

We draw attention to Note 2.3 in the financial report which describes the events and/or conditions which give rise to the existence of a material uncertainty that may cast significant doubt about the group's ability to continue as a going concern and therefore the group may be unable to realise its assets and discharge its liabilities in the normal course of business. Our opinion is not modified in respect of this matter.

#### Key audit matters

Key audit matters are those matters that, in our professional judgement, were of most significance in our audit of the financial report of the current period. These matters were addressed in the context of our audit of the financial report as a whole, and in forming our opinion thereon, and we do not provide a separate opinion on these matters. In addition to the matter described in the *Material uncertainty* related to going concern section, we have determined the matters described below to be the key audit matters to be communicated in our report.

#### Accounting for Exploration and Evaluation Assets

#### Key audit matter

At 30 June 2022, we note that the carrying value of the Exploration and Evaluation Asset is significant to the financial statements, as disclosed in note 8.

As a result, we considered it necessary to assess whether any facts or circumstances exist to suggest that the carrying amount of this asset may exceed its recoverable amount.

Judgement is applied in determining the treatment of exploration expenditure in accordance with Australian Accounting Standard AASB 6 Exploration for and Evaluation of Mineral Resources. In particular:

- Whether the conditions for capitalisation are satisfied;
- Determination that the acquisitions did not meet the definition of a business combination in accordance with AASB 3 and therefore constituted an asset acquisition;
- Which elements of exploration and evaluation expenditures qualify for recognition; and

#### How the matter was addressed in our audit

Our procedures included, but were not limited to:

- Reviewing executed transaction documents to understand the key terms and conditions of the acquisition;
- Evaluating management's determination of whether the transaction constituted a business or asset acquisition and reviewing the valuation of consideration transferred;
- Obtaining a schedule of the areas of interest held by the Group and assessing whether the rights to tenure of those areas of interest remained current at balance date;
- Considering the status of the ongoing exploration programmes in the respective areas of interest by holding discussions with management, and reviewing the Group's exploration budgets, ASX announcements and directors' minutes;
- Considering whether any such areas of interest had reached a stage where a



 Whether facts and circumstances indicate that the exploration and evaluation assets should be tested for impairment.

- reasonable assessment of economically recoverable reserves existed;
- Verifying, on a sample basis, exploration and evaluation expenditure capitalised during the year for compliance with the recognition and measurement criteria of AASB 6;
- Considering whether any facts of circumstances existed to suggest impairment testing was required; and
- Assessing the adequacy of the related disclosures in note 8, note 19, note 20 and note 21 of the Financial Report.

#### Other Matter

The financial report of Resource Base Limited, for the year ended 30 June 2021 was audited by another auditor who expressed an unmodified opinion on that report on 30 September 2021.

#### Other information

The directors are responsible for the other information. The other information comprises the information in the Company's annual report for the year ended 30 June 2022, but does not include the financial report and our auditor's report thereon.

Our opinion on the financial report does not cover the other information and we do not express any form of assurance conclusion thereon.

In connection with our audit of the financial report, our responsibility is to read the other information and, in doing so, consider whether the other information is materially inconsistent with the financial report or our knowledge obtained in the audit or otherwise appears to be materially misstated.

If, based on the work we have performed, we conclude that there is a material misstatement of this other information, we are required to report that fact. We have nothing to report in this regard.

Responsibilities of the directors for the Financial Report

The directors of the Company are responsible for the preparation of the financial report that gives a true and fair view in accordance with Australian Accounting Standards and the *Corporations Act 2001* and for such internal control as the directors determine is necessary to enable the preparation of the financial report that gives a true and fair view and is free from material misstatement, whether due to fraud or error.

In preparing the financial report, the directors are responsible for assessing the Group's ability to continue as a going concern, disclosing, as applicable, matters related to going concern and using the going concern basis of accounting unless the directors either intend to liquidate the Group or to cease operations, or has no realistic alternative but to do so.



Auditor's responsibilities for the audit of the Financial Report

Our objectives are to obtain reasonable assurance about whether the financial report as a whole is free from material misstatement, whether due to fraud or error, and to issue an auditor's report that includes our opinion. Reasonable assurance is a high level of assurance, but is not a guarantee that an audit conducted in accordance with the Australian Auditing Standards will always detect a material misstatement when it exists. Misstatements can arise from fraud or error and are considered material if, individually or in the aggregate, they could reasonably be expected to influence the economic decisions of users taken on the basis of this financial report.

A further description of our responsibilities for the audit of the financial report is located at the Auditing and Assurance Standards Board website (<a href="http://www.auasb.gov.au/Home.aspx">http://www.auasb.gov.au/Home.aspx</a>) at:

https://www.auasb.gov.au/admin/file/content102/c3/ar2\_2020.pdf

This description forms part of our auditor's report.

Report on the Remuneration Report

Opinion on the Remuneration Report

We have audited the Remuneration Report included on pages 12 to 18 of the directors' report for the year ended 30 June 2022.

In our opinion, the Remuneration Report of Resource Base Limited, for the year ended 30 June 2022, complies with section 300A of the *Corporations Act 2001*.

Responsibilities

The directors of the Company are responsible for the preparation and presentation of the Remuneration Report in accordance with section 300A of the *Corporations Act 2001*. Our responsibility is to express an opinion on the Remuneration Report, based on our audit conducted in accordance with Australian Auditing Standards.

BDO Audit (WA) Pty Ltd

Ashleigh Woodley

Director

Perth

21 September 2022



Additional information required by ASX Listing Rules and not shown elsewhere in the report is set out below. The information is current as of 16 September 2022.

#### CORPORATE GOVERNANCE

Pursuant to the ASX Listing Rules, the Company's Corporate Governance Statement will be released in conjunction with this report. The Company's Corporate Governance Statement is available on the Company's website at: <a href="https://resourcebase.com.au/about-us/corporate-governance/">https://resourcebase.com.au/about-us/corporate-governance/</a>

#### 2. SUBSTANTIAL SHAREHOLDERS

The number of shares held by substantial shareholders and their associates who have provided the Company with substantial shareholder notices are set out below:

Name of substantial shareholder Number of shares		Interest (%)
NAVARRE MINERALS LIMITED <sup>1</sup>	7,600,000	14.00
HARBOUR VIEW CAPITAL PTY LTD <sup>3</sup>	3,350,000	6.00
ASIPAC GROUP PTY LTD <sup>2</sup>	3,195,478	5.89

- 1. As lodged on 13 July 2021
- 2. As lodged on 30 July 2021
- 3. As lodged on 29 August 2022

#### VOTING RIGHTS

The voting rights attached to each class of equity security are as follows:

#### **Ordinary Shares**

Each Ordinary Share is entitled to one vote at all general meetings of the Company. Each shareholder entitled to vote may vote in person or by proxy, attorney or representative or, if a determination has been made by the Board in accordance with clause 13.35 of the Company's constitution, by Direct Vote.

On a poll, every person present who is a Shareholder or a proxy, attorney or representative of a Shareholder (or where a Direct Vote has been lodged) shall, in respect of each fully paid Ordinary Share held, or in respect of which they are appointed a proxy, attorney or representative, have one vote for the Share.

#### Options

There are no voting rights attached to any class of options on issue.

#### 4. NON-MARKETABLE PARCELS

As at 16 September 2022, based on the Company's closing share price of \$0.0980, an unmarketable parcel comprised 5,103 fully paid ordinary shares. There were 126 holders holding less than a marketable parcel of shares, for a total of 319,761 fully paid ordinary shares.

#### EQUITY SECURITIES

Analysis of equity securities on issue and the number of holders by size of holding as at 16 September 2022:

#### **Ordinary Shares**

Range			Number of	Number of	%
			holders	securities	/0
1	-	1,000	33	6,632	0.01
1,001	-	5,000	92	308,029	0.55
5,001	-	10,000	100	872,896	1.55
10,001	-	100,000	264	11,032,884	19.60
100,001		and over	103	44,070,711	78.29
Total			592	56,291,152	100.00



Unlisted options exercisable at \$0.20 on or before 5 July 2026

Total			6	7,185,640	100.00
100,001		and over	6	7,185,640	100.00
10,001	-	100,000	-	-	-
5,001	-	10,000	-	-	-
1,001	-	5,000	-	-	-
1	-	1,000	-	-	-
Range			Number of holders	Number of securities	%

Unlisted options exercisable at \$0.25 on or before 5 July 2024

Panga			Number of	Number of	%	
Natige	Range		holders	securities	70	
1	-	1,000	-	-	-	
1,001	-	5,000	-	-	-	
5,001	-	10,000	-	-	-	
10,001	-	100,000	6	340,000	13.60	
100,001		and over	4	2,160,000	86.40	
Total			10	2,500,000	100.00	

### 6. UNQUOTED EQUITY SECURITY HOLDERS

As at 16 September 2022 the following classes of unquoted securities had holders with equal to or more than 20% of that class on issue:

Unlisted options exercisable at \$0.20 on or before 5 July 2026	Interest (%)
ASIPAC GROUP PTY LTD	23.46
MOLO CAPITAL PTY LTD	20.87
JOANNE GREEN	20.87
Unlisted options exercisable at \$0.25 on or before 5 July 2024	Interest (%)
CANDOUR ADVISORY PTY LTD	57.60

### 7. TWENTY LARGEST SHAREHOLDERS

IRX ENTERPRISES PTY LTD

The twenty largest holders of ordinary fully paid shares at 16 September 2022 are set out below:

	Name	Number of ordinary shares held	%IC
1	NAVARRE MINERALS LIMITED	7,600,000	13.50
2	HARBOUR VIEW CAPITAL PTY LTD	3,350,000	5.95
3	ASIPAC GROUP PTY LTD	1,685,640	2.99
4	BLACKBIRD CAPITAL PTY LTD <blackbird a="" c=""></blackbird>	1,675,000	2.98
5	BRENT GRAEME PALMER <brent a="" and="" c="" family="" palmer="" skye=""></brent>	1,675,000	2.98
6	KINJUSCA PTY LTD	1,509,838	2.68
7	MR ADRIAN ALEXANDER VENUTI <adrian a="" c="" family="" venuti=""></adrian>	1,250,000	2.22
8	FODEMO PTY LIMITED	1,105,000	1.96
9	IRONFURY PTY LTD <the a="" c="" david="" dunn="" family=""></the>	945,000	1.68
10	SAILORS OF SAMUI PTY LTD	911,900	1.62
11	SCINTILLA STRATEGIC INVESTMENTS LIMITED	800,000	1.42
12	BIG OAT PTY LTD	715,000	1.27
13	ZERRIN INVESTMENTS PTY LTD	690,000	1.23
14	ACTIVATED LOGIC PTY LIMITED	590,000	1.05
15	BMZ CAPITAL PTY LTD	535,000	0.95
16	CERTANE CT PTY LTD <hayborough fund="" opp=""></hayborough>	500,000	0.89
17	MR ALAN CONIGRAVE	500,000	0.89
18	DEF6 PTY LTD	500,000	0.89
19	LUO QI PTY LTD <om a="" amitabha="" c="" hrih=""></om>	500,000	0.89
20	MR ANDREW PAPE + MS TARA LEE NOONAN <cash a="" c="" dup="" fund="" super=""></cash>	430,000	0.76
	Total	27,467,378	48.80

20.00



### 8. RESTRICTED SECURITIES

Securities	Number	Restriction Period	Escrow Expiry Date
Fully paid ordinary shares	8,614,655	24 months from the date of official quotation	12 Jul 2023
Fully paid ordinary shares	6,200,000	12 months from the date of issue	12 Dec 2022
Options exercisable at \$0.25 on or before 5 July 2024	2,500,000	24 months from the date of official quotation	12 Jul 2023
Options exercisable at \$0.20 on or before 5 July 2026	7,185,640	24 months from the date of official quotation	12 Jul 2023
Performance Rights	2,500,000	12 months from the date of issue	23 Dec 2022

#### 9. ON-MARKET BUY-BACK

There is no current on-market buy-back.

#### 10. USE OF FUNDS

The Company confirms that since admission to the ASX on 8 July 2021, it has used its cash and assets in a form convertible to cash that it had at the time of admission in a way consistent with its business objectives.

#### 11. MINING TENEMENT INTERESTS

Current interests in tenements held by RBX and its subsidiaries at 21 September 2022 are listed below:

#### Black Range Project

Resource	Base
Limited	

Victoria Tenements	Tenement Size (km²)	Application Date	Date Granted
EL4590	124		14 February 2017
EL007999	495	28 July 2022	
Total	619		

### Mitre Hill Project

### Mitre Hill Pty Ltd

South Australia	Tenement	Application	Date	
Tenements	Size (km²)	Date	Granted	
EL6708	809	28 May 2021	1 April 2022	



#### Mitre Hill Pty Ltd

Victoria Tenements	Tenement Size (km²)	Application Date	Date Granted
EL007640	490	23 July 2021	17 June 2022
EL007641	103	11 June 2021	17 June 2022
EL007646	28	22 June 2021	8 November 2021
EL007647	30	11 June 2021	17 June 2022
EL007888	6	2 March 2022	
EL007889	15	2 March 2022	
EL007891	6	2 March 2022	
EL007892	4	2 March 2022	
EL007893	9	2 March 2022	
EL007894	6	2 March 2022	
EL007895	13	2 March 2022	
EL007896	24	2 March 2022	
EL007897	44	2 March 2022	
EL007898	204	2 March 2022	
EL007899	353	2 March 2022	
EL007900	456	2 March 2022	
EL007982	500	21 July 2022	
EL007983	499	14 July 2022	
EL007984	233	14 July 2022	
EL007985	500	14 July 2022	
EL007986	498	14 July 2022	
EL007989	492	28 July 2022	
EL007990	257	28 July 2022	
EL007991	90	28 July 2022	
EL007992	242	28 July 2022	
EL007995	90	28 July 2022	
EL007993	439	11 August 2022	
EL007994	498	11 August 2022	
EL008002	84	11 August 2022	
Total	6,213		